

#### Рекомендовано Міністерством освіти і науки України (наказ МОН України від 28.03.2019 № 407)

#### Видано за рахунок державних коштів. Продаж заборонено.

Аудіосупровід до цього підручника розміщений: https://lib.imzo.gov.ua

#### Карпюк О.Д.

К 26 Англійська мова : підручник для 2 класу закладів загальної середньої освіти (з аудіосупроводом). — Тернопіль : "Видавництво Астон", 2019. — 112 с. : іл. ISBN 978-966-308-747-4

Підручник розроблено згідно із Державним стандартом початкової загальної середньої освіти Нової української школи на основі оригінальної *авторської концепції позитивної мотивації та креативного іншомовного навчання молодших школярів*. Книга містить матеріал, передбачений для 2 класу типовими програмами Нової української школи в іншомовній галузі з англійської мови.

*Діяльнісний підхід* та *комунікативно-ігрова методика* забезпечуються характером завдань підручника з аудіосупроводом та іншими компонентами до нього.

> © О. Д. Карпюк, 2019 © ТзОВ "Видавництво Астон", 2019

ISBN 978-966-308-747-4

### ПРИВІТ!

Я скучив за тобою... Як пройшло літо? Ти готовий до нових пригод? Так-так. На тебе чекають веселі історії та ігри, нові пісні та цікаві завдання.

Для початку, давай пригадаємо імена наших друзів та привітаємось із ними! А потім повторимо літери і слова, які ти вивчав у 1 класі, щоб рушити далі! Ну що, починаємо?!

## CONTENTS

PAGES	UNIT	STRUCTURE	VOCABULARY	PHONICS
6-11	Starter: NICE TO SEE YOU AGAIN!	Who is he/she? He/She is Nice to see you again. My name begins with letter	Numbers, objects, colours, names, letters (revision).	ABC phonics revision.
12-23	1 HERE IS MY FAMILY!	Here's my family. They are Where is your house? My house is in Street. Where is your? He/She is at (work). I like books. Do you like? Yes, I do.	Family words. Adjectives. Jobs of family members.	Recognition of short vowels in CVC words (revision). Long vowel sounds a_e, i_e.
24-37	2 MY FRIENDS	We are We/They together. We like He/She likes Who is your friend? My best friend is He/She is (clever).	Friends' interests and hobbies. Adjectives to describe friends.	Long vowel sounds u_e, e_e, o_e. ck [k] Nick
38-49	3 IN MY CLASSROM	Point to the It's o'clock. I'm in He/She is in We/They are in What/Who is that? That is Who/What are these/those? They areThese/Those are	Classroom objects and school things. Instructions. Time. Location.	sh [ʃ] shelf th [ð] this oo [u:] room ar[ɑ:] garden -er[ə] ruler
50-61	4 WE ARE HAPPY!	Are you thirsty? Yes, I am./No, I'm not. They are scared. Look at It is in/on/under the I can't find my Look on/in/under It isn't there. Here it is. Merry Christmas! Happy New Year!	Feelings and emotions. Parts of the day. Prepositions of place. Numbers 1-20. Greetings.	y- [j] yes -y[i:] happy ey/ay [eɪ] they oy [ɔɪ] boy
62-73	5 HOW MANY LEGS?	Look at this Has it got a? Yes, it has./No, it hasn't. It is (tall). It has got It can/cannot How many can you see? I can see How many toes have you got? I've got	Animals. Parts of the body. Adjectives to describe animals, characters and people.	g [dʒ] giraffe ee [i:] feet th [Θ] three ph [f] photo ou/ow [αʊ] mouth
74-85	6 DOING THINGS	It is Friday today. Get up! Is he/she fishing? Yes, he/she is./No, he/she isn't. What are you doing? I'm playing with What is he/she doing? He/ She is making	Days of the week. Verbs of the daily routine. Verbs to name actions at leisure time.	o $[\Lambda]$ monkey ea $[i:]$ teacher ng $[\eta]$ sing all $[\sigma:l]$ ball alk $[\sigma:k]$ walk
86-99	7 DO YOU LIKE CARROTS?	It's lunchtime. Let's have Can I have some? Here you are. I like, but I don't like Does he/ she like? Yes, he/she does. No, he/she doesn't. Three tomatoes, please. Sorry, no tomatoes.	Food. Drinks. Mealtimes. Food shopping. Table at a birthday party. Birthday greetings.	ch [tʃ] chicken wh [w] what ir/er/ur [ɜː] bird, her, surname
100-112	8 SEASONS AND CLOTHES	It's autumn. It's cold. It's raining. When is your birthday? It's in winter. Children can ski and skate. I put on my in summer. What are you wearing today? I'm wearing a and today. What is he/she wearing? He/She is wearing His/Her scarf is red.	Seasons. Weather. Clothes. Verbs to name actions.	ght [t] eight ir/er [3:] girl oa [əʊ] coat ear [ɛə] wear

### **Scope and Sequence**

LISTENING	SPEAKING	READING	WRITING
Identifying characters, colours, quantity of objects. Matching letters and phonics. Songs and rhymes.	Greeting classmates. Counting objects. Asking and answering questions about names.	Alphabet revision.	Letters revision.
Listening for personal information. Identifying family members. Listening for specific information (places, jobs). Songs and chants.	Introducing a person. Asking and answering questions for personal information, about family members, their likes and where they are.	Words and short sentences.	Handwriting words.
Identifying people and actions. Understanding instructions and commands, specific information about friends. The song.	Introducing friends, their interests and hobbies. Asking and answering questions about friends, family members, their likes and dislikes.	Words and short sentences.	Handwriting words. Completing sentences with personal pronouns.
Following instructions. Identifying objects in the classroom. Understanding the basic structures of time and location of people. Rhymes.	Pointing to and naming the objects and people. Asking and answering questions for objects and time identification, about people and their location.	Words and short picture descriptions. A letter to a friend.	Handwriting words and sentences. Completing sentences with demonstrative pronouns.
Identifying feelings and emotions. Listening for specific information (location of an object, quantity of objects, age of children and teenagers). Songs and rhymes.	Asking and answering questions to identify feelings and emotions and to find an object. Counting objects to 20. Informing about a person's age. Greetings with Christmas and New Year.	Words and a short story. A greeting card. A letter to Santa Claus.	Handwriting. Guided writing: a greeting card. Writing a chant based on model.
Identifying animals and parts of the body. Distinguishing details to identify animals or characters from their descriptions. Songs.	Describing animals using adjectives. Describing the human body. Asking and answering questions about quantity of animals/parts of the body. Informing about an ability to do an action.	Words and descriptive texts. Labels. Short captions. Riddles.	Handwriting. Labelling. Guided writing: a description. Writing a riddle based on model.
Identifying actions. Following instructions and commands. Understanding the days of the week. Listening for specific information. Songs and chants.	Demonstrating and commenting actions. Commenting actions on photos/pictures. Asking and answering questions about actions that people are doing.	Words and instructions. Descriptive texts. A caption story.	Completing with possessive pronouns and Present Continuous verbs. Captions to pictures.
Identifying food items and mealtimes. Identifying food preferences. Listening for specific information. Songs and rhymes.	Inviting to a birthday party. Greeting with a birthday. Asking and answering questions about food preferences. Buying food talk. Making and responding to suggestions.	Words and short informa- tive texts. A caption story. Identifying Wh-questions.	Completing with articles 'a' and 'an'. A menu. A shopping list. Captions to pictures.
Identifying seasons and weather. Identifying clothes and season activities. Listening for specific information. Songs.	Describing seasons and what people are wearing. Asking and answering questions about birthdays/seasons/ clothes. Interviewing classmates and reporting about their season preferences. Making chants based on model.	Descriptive and informative texts. Rhymes. Caption stories. Short dialogues. Reading for specific details.	Labelling. Captions to pictures. Making and writing sentences. Completing tables with information.





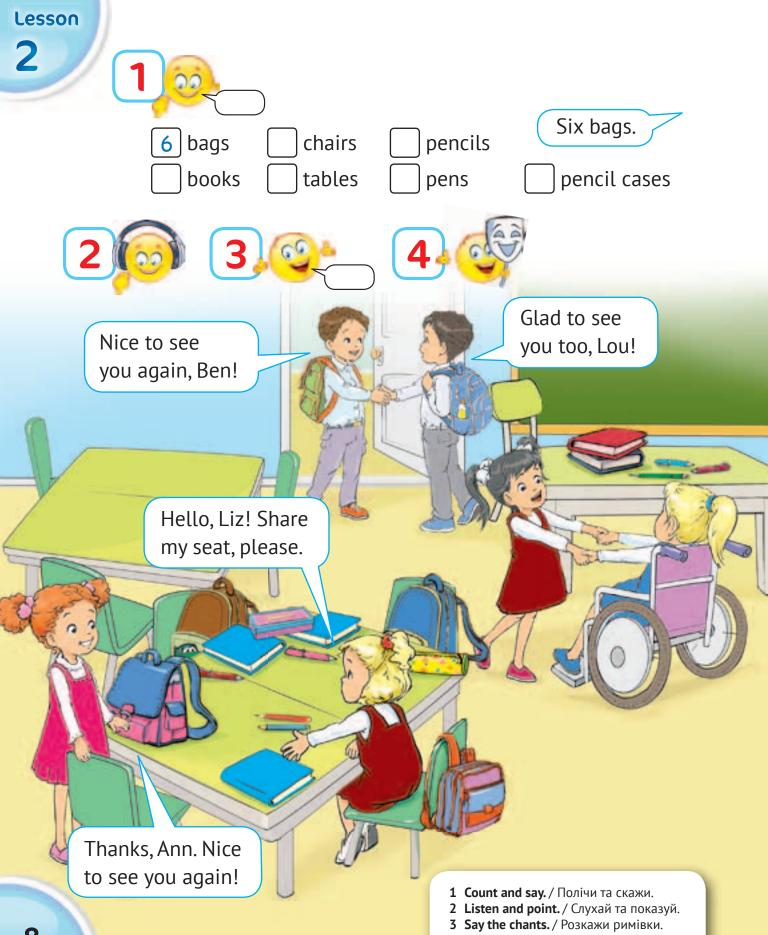
#### Say 'Hello!' and smile with me!

Sr.

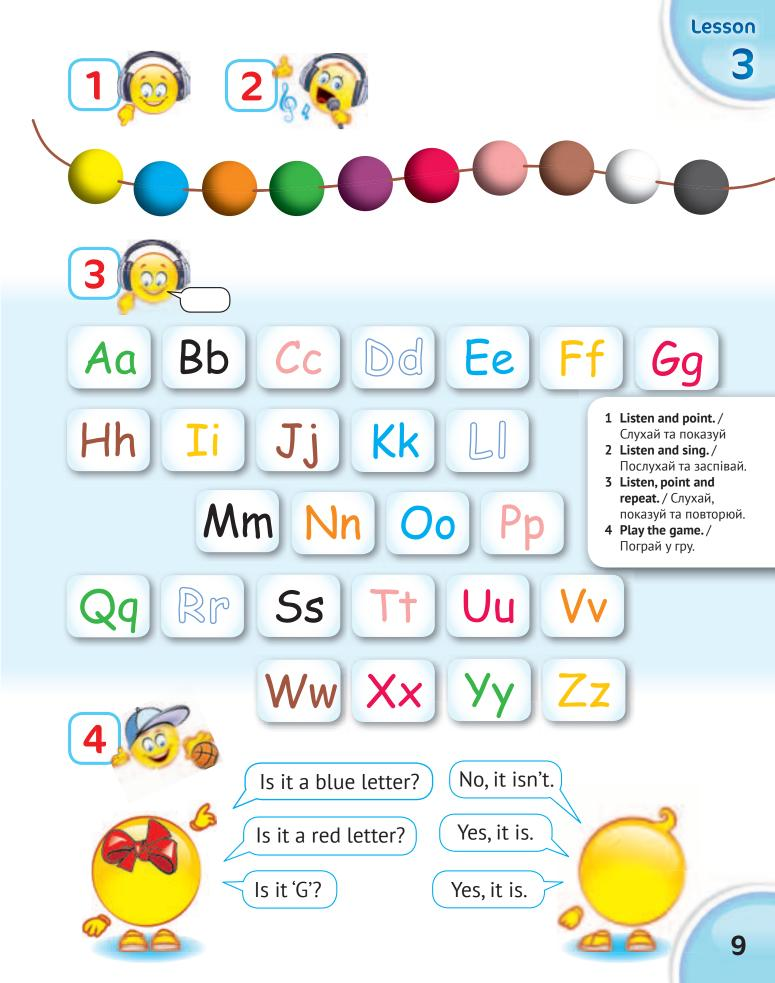
Say 'Goodbye! and go away!

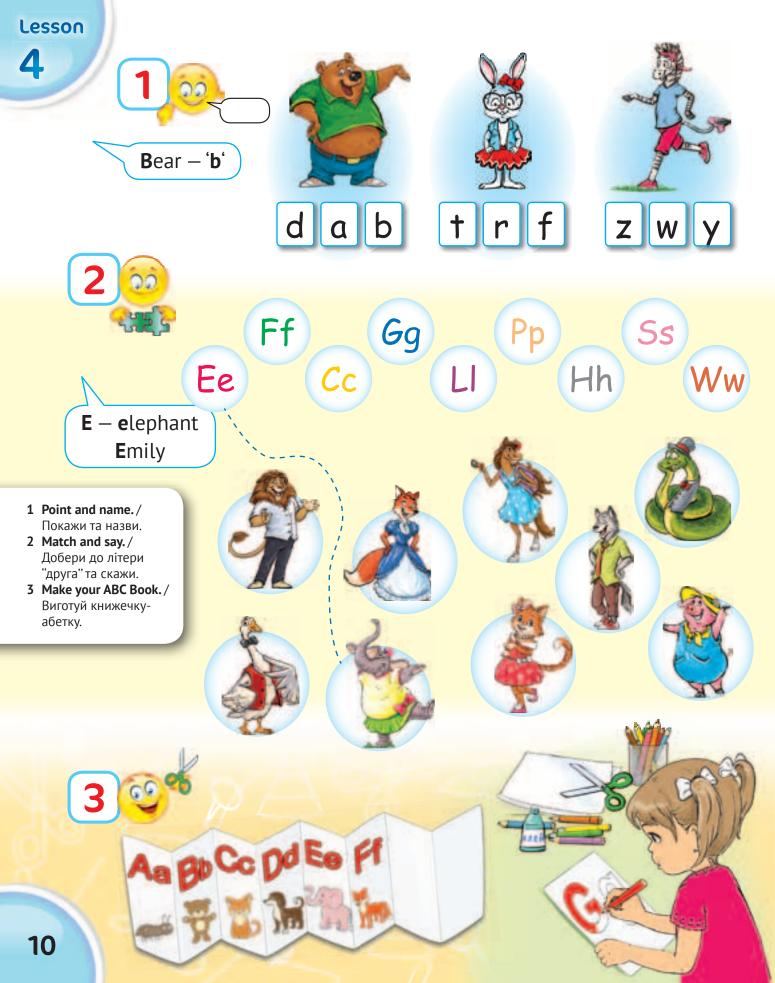
- 1 Listen and repeat. / Послухай та повтори.
- 2 Point, ask and answer. / Покажи, запитай та дай відповідь.
- 3 Listen and sing. / Послухай та заспівай.

Lesson



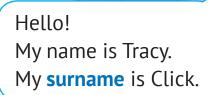
4 Act out. / Зіграй роль.







## 1 HERE'S MY FAMILY



- 1 Listen. / Послухай.
- 2 Listen and repeat. / Послухай та повтори.

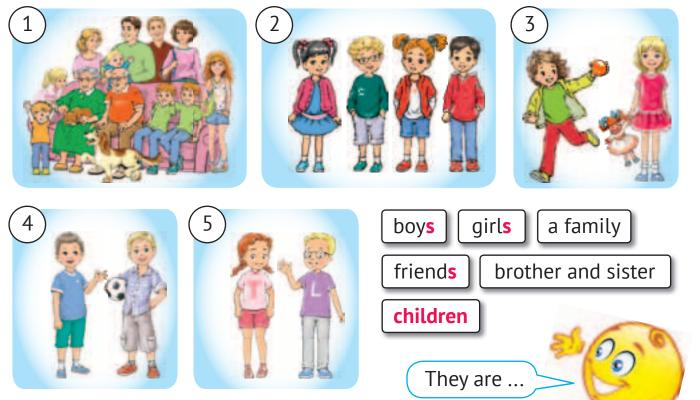
smilephone

4G

atti 🔍

- 3 Point and say. / Покажи та скажи.
- 4 Look and say. / Подивись та скажи.
- 5 Listen and sing. / Послухай та заспівай.







Here's my family: mummy, daddy, sister and me.

Here's my family: mummy, daddy, brother and me.



Lesson

2





3




- 1 Listen and repeat. / Послухай та повтори.
- 2 Listen and sing./ Послухай та заспівай.
  3 Have a talk./
- Э наче а сак./

   Поговоріть удвох.

   4 Play Stand up /
- **Sit down' game.** / Пограй у гру.

00	🤨 What
	a boy.
	a boy. a girl.
ľm	seven.
	eight.
	a pupil.
l like	TV.
i tike	books.





3



1 dad

2 mum

3 **dog** 


s ten

(4)

þig







n

X

b

Х

S

d

n

U

Ο

0

0

e

e

h

S

С

S

am, and, Ann, Sam, ant, stand, clap, has

jump, run, duck, mum, up

Bob, ox, doll, frog, Tom, Ron

is, Jim, milk, Tim, swim, pink

Ben, Ted, Ed, bell pen, Fred

- 4 00 5 00
- 1 Listen and say the number. / Послухай та назви номер.
- 2 Listen and point. / Слухай та показуй.
- 3 Listen and read. / Послухай та прочитай.
- 4 Read. / Прочитай.
- 5 Copy the words with numbers. / Перепиши слова з номерами.

D



4 Have a talk. / Поговоріть удвох.





6







Κ С Ω m m

name, game, cake, Kate, snake, plane, take, table, case

e

- 1 Listen and point./ Слухай та показуй.
- 2 Listen and read. / Послухай та прочитай. 3 Find and copy the
- names. / Знайди імена та перепиши їх у зошит.
- 4 Listen and read. / Послухай та прочитай. 5 Read. / Прочитай.







like, kite, ride, bike, nine, nice, smile, five, Mike, I

— I am Kate. I am five.



Mike is nine. 👰


— Kate, ride a bike!

— It is a nice bike! 🛫 Mike, take a cake.

- Mmm. It is nice!

I like cakes.







- 1 Listen and point. / Слухай та показуй.
- 2 Listen and repeat. / Послухай та повтори.
- 3 Point and say. / Покажи та скажи.
- 4 Act out. / Зіграй роль.

## Into Your Portfolio





A: Do you like ... (dogs)? B: Yes, I do. / No, I don't. (I like ...)

5

#### 1 Make a family portrait. / Виготуй портрет сім'ї.

- 2 Tell class about your family. / Розкажи про свою сім'ю.
- 3 Think and draw what you like. / Намалюй те, що тобі подобається.
- 4 Tell class about your picture./ Розкажи про свій малюнок.
- 5 Have a talk. / Поговоріть удвох.
- 6 Draw what your classmate likes. / Намалюй, що любить твій однокласник.



This is my mum. She is a ...



- 1 Match and say. / Добери пару і скажи.
- 2 Draw your mum and tell class about her. / Намалюй свою маму та розкажи про неї.

11-12

- 3 Listen to the interview. / Послухай інтерв'ю.
- 4 Act out the interview in pairs. / Розіграйте інтерв'ю у парі.
- 5 Have your own interview. / Проведи своє інтерв'ю.
- 6 **Read.** / Прочитай.








I like cats and dogs.


His name is Bob.

Bob is nine.

His dad is a vet.

Jim is a parrot. Vets like dogs, cats and parrots.









3



 $\begin{array}{c} m u m - 1 \\ f u n - 5 \\ \vdots \\ \vdots \\ \vdots \\ \vdots \\ \vdots \\ u m p - p \end{array}$ 

S**ue**, take a t**u**b**e**. P**u**pils run and jump.



D



e

e

e

e

†

e

- **1** Listen and point. / Слухай та показуй.
- 2 Listen and read. / Послухай та прочитай.

e

b

e

þ

U

- 3 Read. / Прочитай.
- 4 Copy the words. / Перепиши слова.

Mum and dad ride a bike.

m

h

We jump and run.

Pete and Sue smile.

It is fun!



A: Who is your friend? B: My best friend is ...

*A*: Is it a ... (boy / girl / toy / pet)? *B*: Yes, it is. / No, it isn't. It's a ...

5



5

1

6

0

Δ

2

1 Listen and point./ Слухай та показуй.

3

6

- 2 Listen and repeat. / Послухай та повтори.
- **3 Point and say.** / Покажи та скажи.
- 4 Tell class about your friend. / Розкажи про свого друга/подругу.


6



n







Q

| n |

t

Ron and Tom hop.

- Stop, Ron!
  - G**o** home!
- N**o**!

e

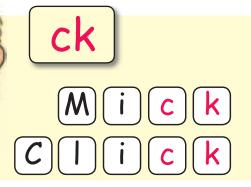
e

m

S

1 Listen and point. / Слухай та показуй.

- 2 Listen and read. / Послухай та прочитай.
- 3 Copy the words. / Перепиши слова.
- **4** Listen and read. / Послухай та прочитай.
- **5 Read.** / Прочитай.



0



I am Nick.

Nick

He is Luke. Mick is his dad. He is at home. Luke's mum is a vet.

A vet helps pets.


Is his mum at home? No! His mum is not at home.





8









- 1 Listen and point. / Слухай та показуй.
- 2 Listen and repeat. / Послухай та повтори.
- 3 Point and say. / Покажи та скажи.
- 4 Act out. / Зіграй роль.
  5 Match and say. / Добери та скажи.



Jane

Напиши про своїх паперових друзів.

## REVISION

### Lessons **11-12**

















а

С

- 1 Listen and say the number. / Послухай та назви номер.
- 2 Point and say. / Покажи та скажи.
- **3 Read and match.** / Прочитай та добери.
- 4 Do the quiz. / Виконай квіз: дай відповіді.

b

d

- 1 Nick and Mike like bikes.
- 2 Pete and Luke like kites.
- 3 Jane and Mick like planes.
- 4 Kate and Ron like cakes.

35

## Lessons **11-12**

# 4<sup>®</sup> QUIZ

6

5

4

3

2

1


Nh<sup>0</sup> is

Jho

- 1 Who is this?
- 2 What is Tracy's surname?
- 3 How old is Tracy?
- 4 Who is Tracy's best friend?
- 5 Who is this?
- 6 Is Greta a teacher?
- 7 Is Mick Tracy's brother?
- 8 Who is this?
- 9 How old is Luke?
- 10 Is Kiki a dog?
- 11 Who is this?
- 12 How old is Suzy?
- 13 Is Suzy's daddy a doctor?
- 14 Is Suzy's mum a vet?
- 15 Who is this?
- 16 Is Pete Suzy's father?
- 17 Is Prince a cat?
- 18 Is Prince Pete's best friend?
- 19 Who is Suzy's best friend?
- 20 Who is Luke's best friend?











We have got a clock. We have got a blackboard. We have got a pretty classroom, too.




We have got a teacher... What a nice picture! I like it very much. And you?

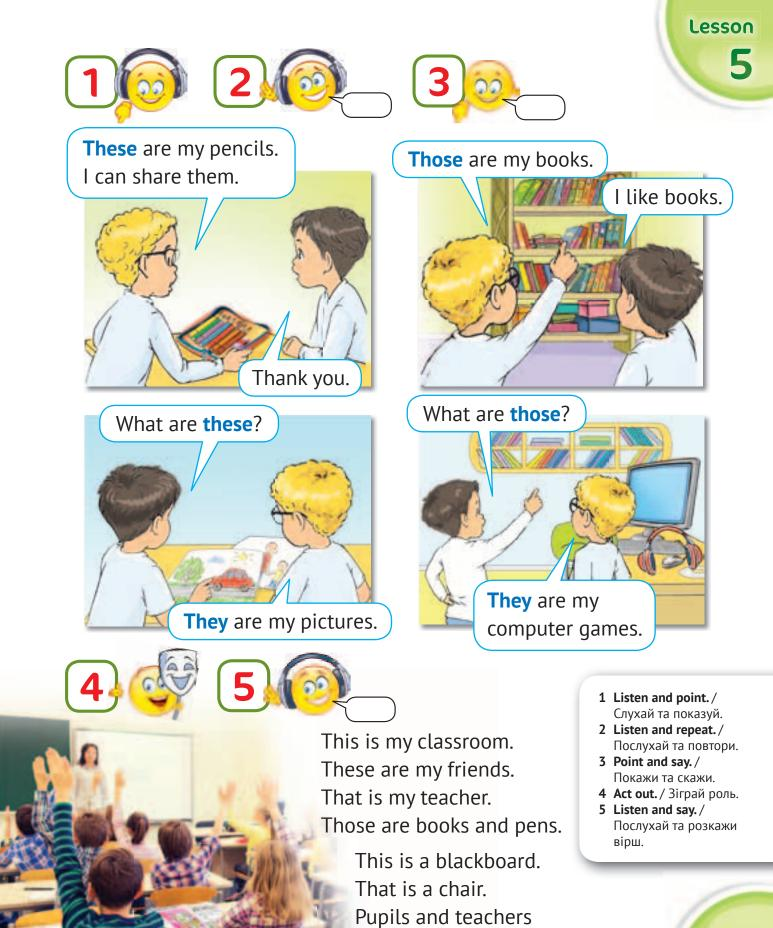




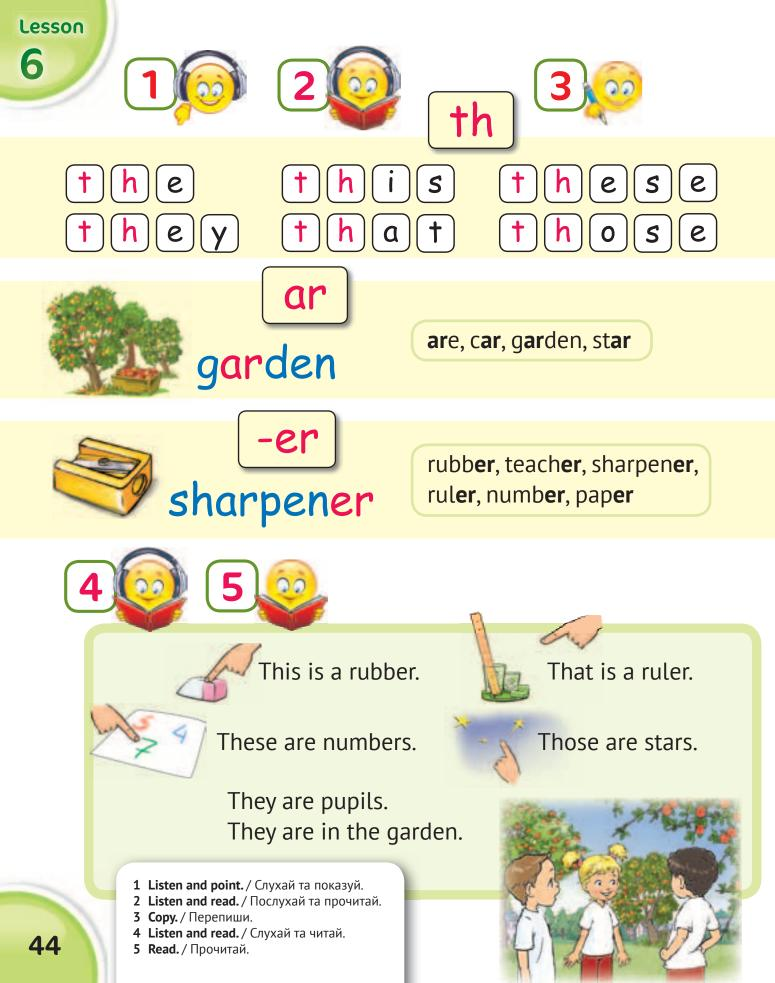


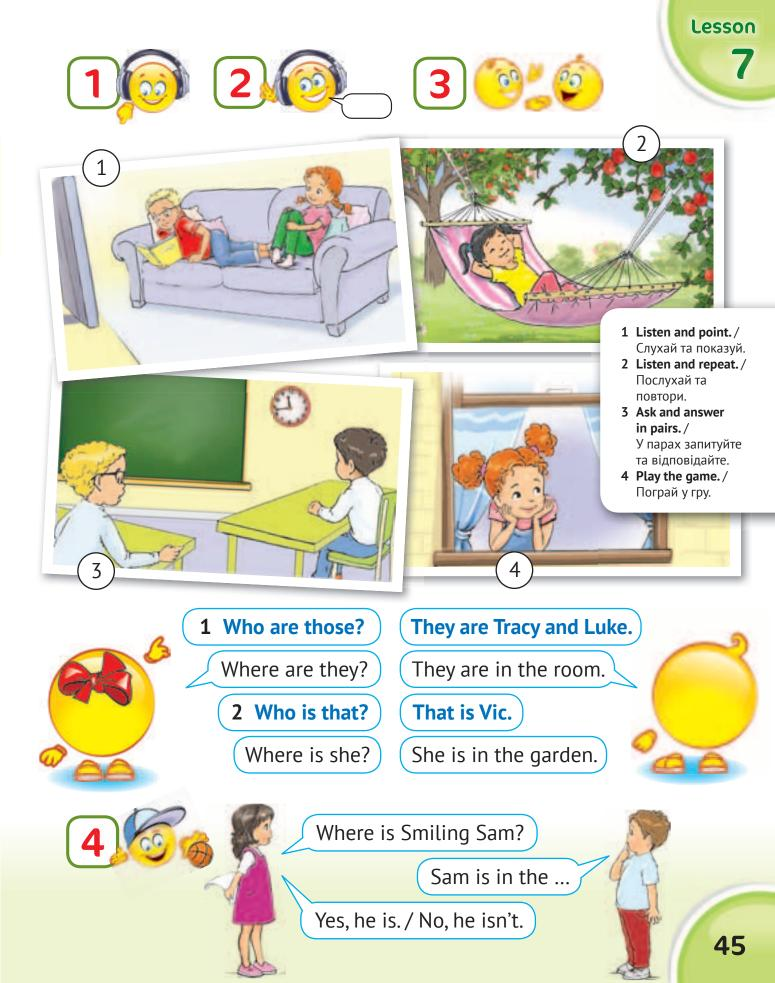
It is nine o'clock. I'm at school. I am in my classroom. Look, it is my desk. My classroom is nice. I like it. This is Jane. She is my friend. It is five o'clock. Jane is in the room. She has got a pet. It is a red fish.





Are everywhere!







### Lessons Into Your Portfolio 9-10 1 Make a clock./ Виготуй годинник. 2 Play the game./ Пограй у гру. 3 Write the time on your clock. / Напиши яка година на твоєму годиннику. 12 11 Tick-tock, goes the clock. Tick-tock. What's the time, please? 11 10 lt's three o'clock. 3



















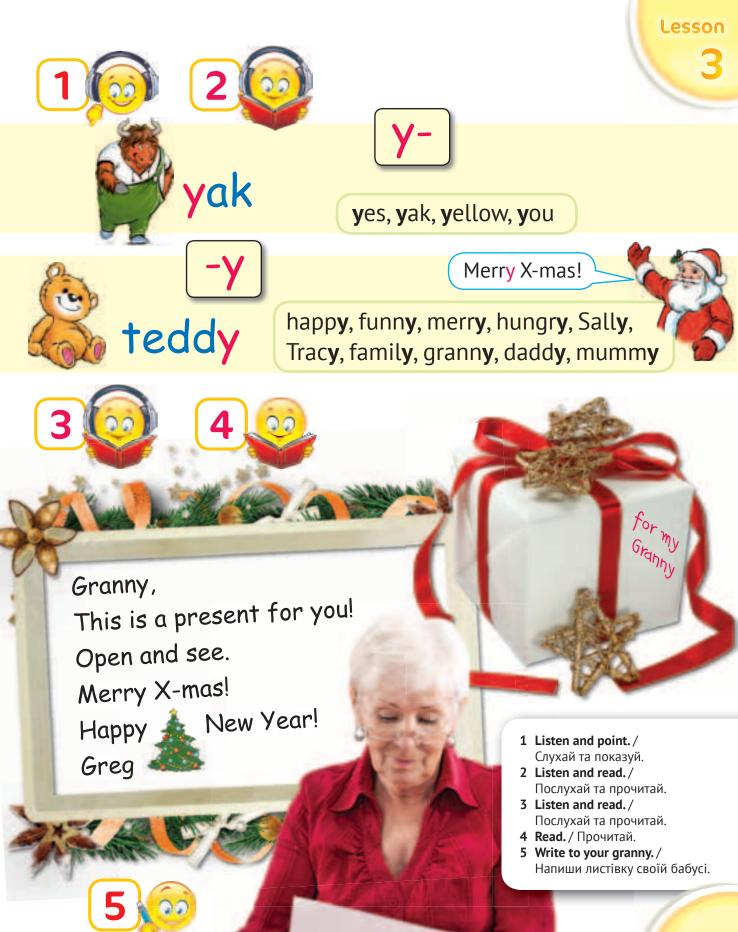
2



We are happy! Come and see. Look at our Christmas Tree!

> Look at Santa-Teddy bear! Merry Christmas! Happy New Year!

They are He is 3 She 6 1 Listen and sing./ Послухай та заспівай. 2 Point and say./ Are you tired? Покажи та скажи. 3 Play the miming game. / No, I am not. Пограй у гру. Вгадай емоцію, яку показує однокласник. Are you sad? Yes, I am! 52











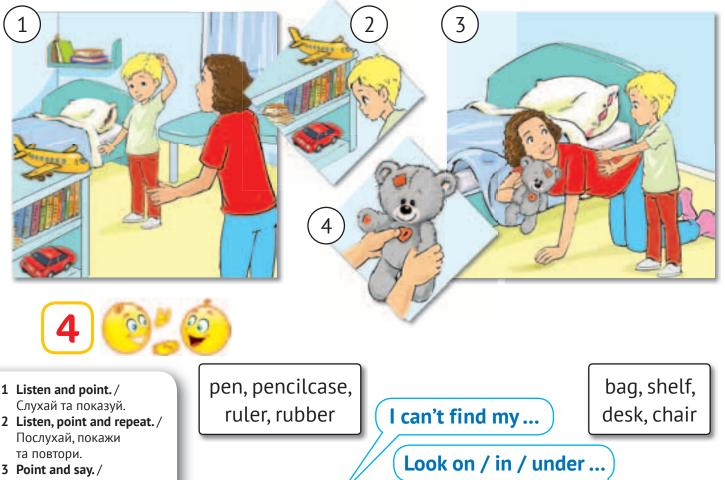
in

on

under







It isn't there.

Here it is.

Look on / in / under ...

Покажи та скажи. 4 Have a talk. / Поговори з однокласником.



1 book, 2 books and now 3. 4 books, 5 books, 6 books, 7. 8 books, 9 books, 10, 11. 12, 13, 14, 15. Then **16** and **17**. Now I've got 18, 19. 20 books! They are red, blue and green!

Lesso

- 1 Listen and repeat. / Послухай та повтори.
- **2** Say the counting rhyme. / Розкажи лічилку.
- 3 Draw your picture and write your rhyme./ Намалюй малюнок та напиши свій віршик.
- 4 Show and say your rhyme. / Покажи малюнок та розкажи свій віршик.
- 5 Copy the dialogue. / Перепиши діалог.
- 6 Play the game. / Пограй у гру.

Look at my table And count with me: 1 pencil, 2 pencils and now 3.

They are red, blue and green!



Jay is a boy. He has a sister Sally. They play together with toys. Look, this is a grey plane. Jay and his sister say, "Grey plane, grey plane, Fly in the sky! Go to granny Emily And say 'hello' From Sally and Jay!"



- 1 Listen and point. / Слухай і показуй.
- 2 Listen and read. / Послухай та прочитай.
- **3** Copy the words. / Перепиши слова.
- 4 Listen and read. / Послухай та прочитай.
- **5 Read.** / Прочитай.



Перепиши назви чисел від 11 до 15 словами.

8



- 1 Listen and point./ Слухай та показуй.
- 2 Listen and repeat. / Послухай та повтори.
  3 Point and say. /
- 3 Point and say./ Покажи та скажи.
- 4 Act out. / Зіграй роль.



5

TIME









# Into Your Portfolio

Lessons **9-10** 



1

2


I am Santa Claus, Short and fat. This is my bag And this is my cap.

l've got presents For you, and you, and you. Merry Christmas! And a Happy New Year, too!

- 1 Listen and repeat. / Послухай та повтори.
- 2 Make Santa Clause. / Виготуй Санта Клауса.
- 3 Say the rhyme. / Розкажи віршик.











I'm Ella the Elephant. l've got big ears. I've got a long nose.



I'm Zeb the Zebra. I'm black and white. l've got stripes. I've got four legs. l've got a tail.





a hippo, a monkey, a snake, a parrot, a zebra

2





I'm Croc the Crocodile. l'm green. I've got a big **mouth** and big **teeth**. I've got four **short** legs and a long tail. l'm dangerous.

> I'm Siss the Snake. I'm orange and red. I've got a long **body**. I've got no legs. I'm very dangerous.

I'm Gira the Giraffe. I'm yellow and brown. I've got four legs. I've got a long neck. I'm tall.



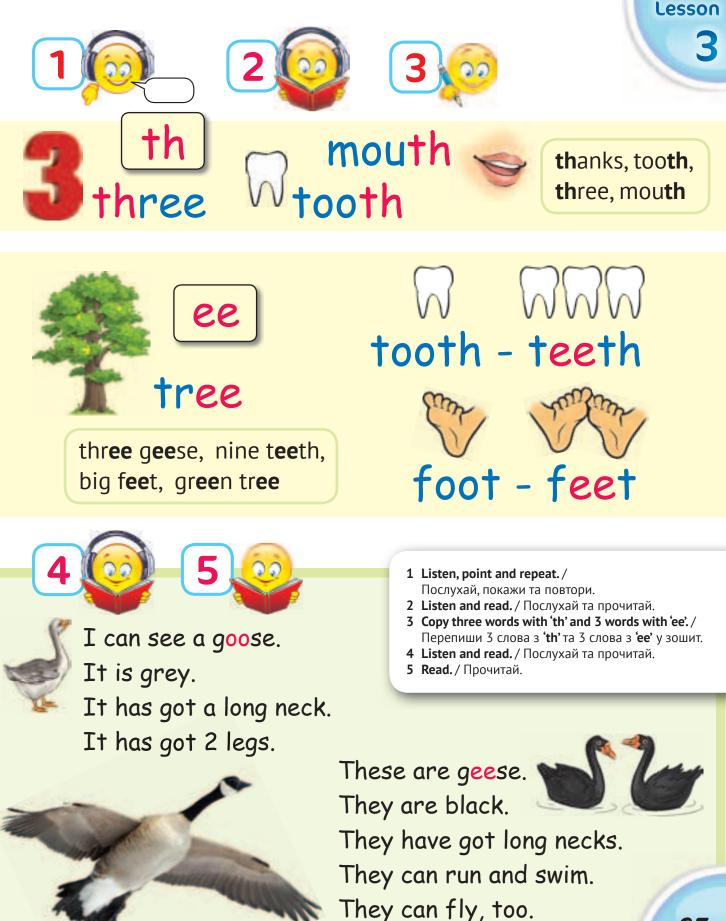



I am = I'm

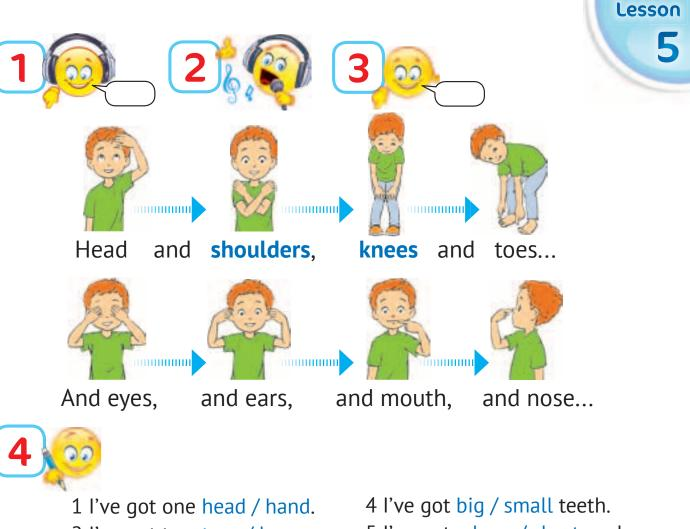
#### I have got = I've got

ľm ... I'm ... and ... I've got ... and ...

- 1 Listen and point. / Слухай та показуй.
- 2 Listen and repeat. / Послухай та повтори.
- 3 Point and say. / Покажи та скажи.
- 4 Draw and write. / Намалюй та напиши.
- 5 Present your animal. / Представ свою тваринку.








- 2 I've got two toes / legs.
- 3 l've got ten fingers / ears.

4 I've got big / small teeth.5 I've got a long / short neck.6 I've got no tail / nose.







- 1 Listen and point. / Слухай та показуй.
- 2 Read. / Прочитай.
- 3 Copy the words. / Перепиши слова у зошит.
- 4 Listen and read. / Послухай та прочитай.
- 5 Read. / Прочитай.

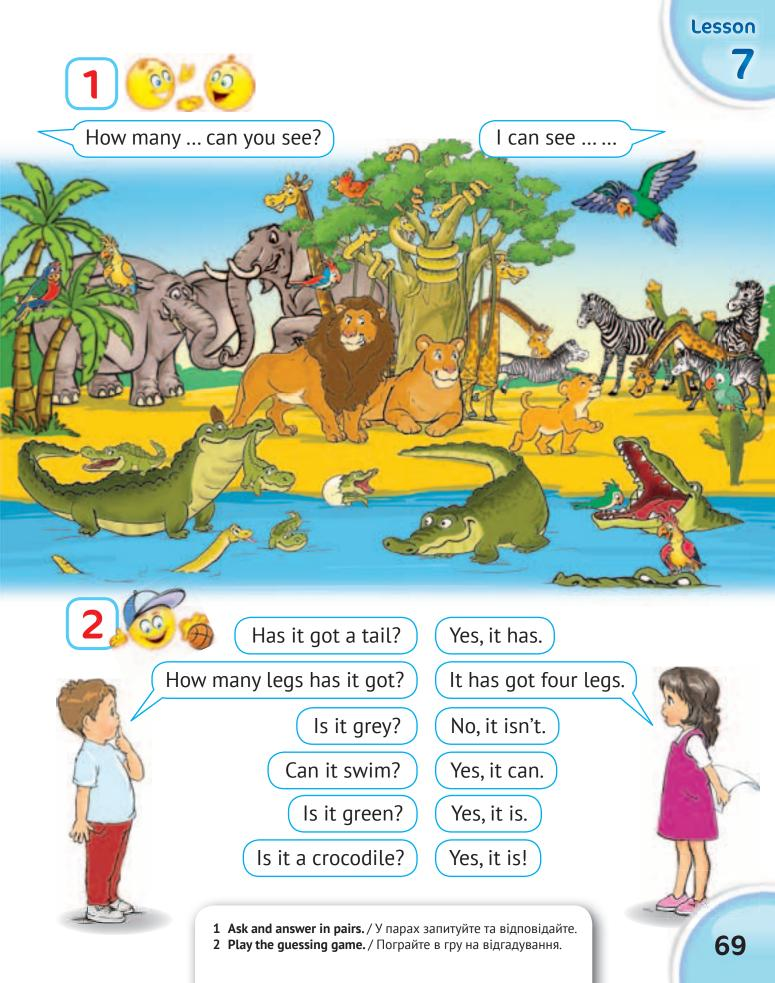
### ZOO PHOTOS

This is Gira, the giraffe. It is orange and brown. Gira has got four long legs and a long neck. It likes green trees.





That is Phil, the elephant. It is very big. It has got big ears and a long nose. Phil has got four legs and one tail.





## Into Your Portfolio

00

Lessons 9-10

MONSTER RAP I've got six long fingers. I've got nine short toes, I've got three eyes, I've got four ears And just one green nose.

2

This is my monster. Its name is ... It has got ... ... and ... ... It is very ...

1

2

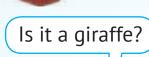
mining

Junnun

- **1 Listen and sing.** / Послухай та заспівай.
- **2 Read.** / Прочитай.
- 3 Draw your monster. / Намалюй свого монстрика.
- 4 Tell class about your monster. / Розкажи класу про свого монстрика.
- 5 Make an animal. / Виготуй тваринку.
- 6 Tell class about your animal. / Розкажи про свою тваринку.
- 7 Write about your animal. / Напиши про свою тваринку.

# Lessons 11-12

## REVISION



227

WHAT ANIMAL IS IT? It is big. It has got big eyes. It has got a small head. It has got a long neck. It has got a short tail. It has got four legs. It cannot fly. It can run. It likes trees.




#### WHAT ANIMAL IS IT?

lt is ... lt has got ... lt has got ... <mark>lt has got ...</mark> lt cannot ... lt can ...

Answer \_

- **1** Listen and find. / Послухай та знайди.
- 2 Read. / Прочитай.
- 3 Write and ask your classmate. / Напиши та запитай свого однокласника.
- **4** Ask and answer in pairs. / У парах запитуйте та відповідайте.







- 2 Listen and mime. / Слухай та показуй мімікою та жестами.
- 3 Mime and say. / Покажи мімікою та скажи.
- 4 Listen and repeat. / Послухай та повтори.
- 5 Listen and sing. / Послухай та заспівай.

2













get up

catch the bus

have lunch



Monday



Thursday




4

### Tuesday



## Friday



## Wednesday





Sunday

- 1 Listen and repeat. / Послухай та повтори.
- 2 Listen and point. / Слухай та показуй.
- 3 Listen and sing. / Послухай та заспівай.
- 4 Point and say. / Покажи та скажи.



... house

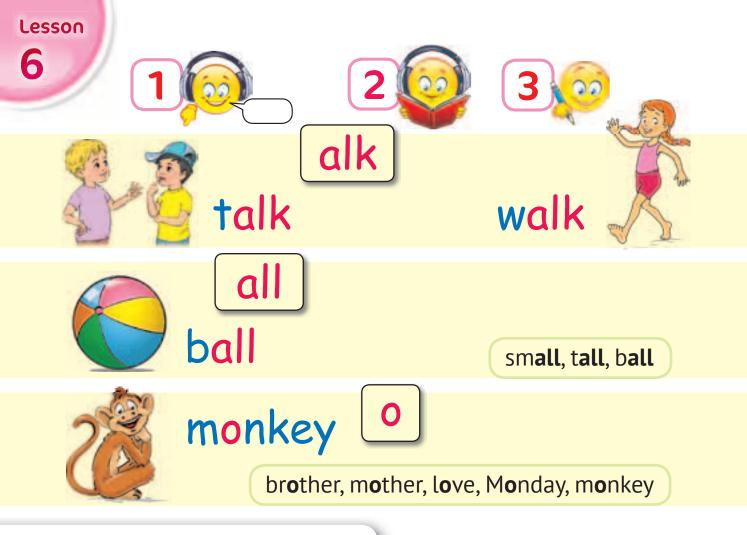
... house




- 1 Listen and sing. / Послухай та заспівай.
- 2 Point and say. / Покажи та скажи.
- **3 Say and mime.** / Скажи та покажи мімікою та жестами.



- 1 Listen, point and repeat. / Послухай, покажи та повтори.
- 2 Read and match. / Прочитай та добери.
- **3** Play the game. / Пограй у гру.



- 1 Listen, point and repeat. / Слухай, показуй та повторюй.
- 2 Listen and read. / Послухай та прочитай.
- **3** Copy the words. / Перепиши слова.
- 4 Listen and read. / Послухай та прочитай.
- 5 Read. / Прочитай.





It is Monday evening.

Look, this is my family. My father is sitting. He is reading a book. My mother is talking on the phone. My brother is playing computer games. I am playing with my doll. My doll is pretty. It can walk. Listen, it is speaking, "I love you. I love you."







Is he fishing?

Yes, he is. No, he isn't.









- **1** Listen and point. / Слухай та показуй.
- 2 Listen and say the chant. / Послухай та розкажи римівку.
- 3 Mime and say the chant. / Покажи мімікою та розкажи римівку.
- **4** Ask and answer in pairs. / У парах запитуйте та відповідайте.



# Into Your Portfolio

Lessons 9-10



3



### **MORNING CHANT**

Get up quickly, Make your bed, Drink some tea, Eat an egg,

> Wash your face, Brush your teeth, Time for school, Let's write and read!



**MY PICTURE BOOK** 











- 1 Listen and sing./ Послухай та заспівай.
- 2 Draw what you do in the morning./ Намалюй дії, які виконуєш зранку.
- 3 Make your picture book. / Виготуй книжечку з малюнками.
- 4 Comment on your pictures./ Прокоментуй свої малюнки.



I am getting up.

I am making my bed.



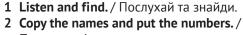
# REVISION

What's the time? Two o'clock! It's lunch time.

2



Jessica! Luke! Elliot!



- Перепиши імена та вкажи номер відповідного малюнка.
- 3 Copy the days of the week. / Перепиши дні тижня.


1


Lessons

11-12


- **4 Play the guessing game.** / Пограй у гру на відгадування.
- **5** Ask and answer in pairs. / У парах запитуйте та відповідайте.
- 6 Read and match. / Прочитай та добери фото.













Chicken, chips, soup and eggs. Do you like fish? Chicken, chips, soup and eggs. I don't like fish.

> Cheese and bread, rice and cake. Do you like milk? Cheese and bread, rice and cake. Yes, I like milk!



Yes, I do. / No, I don't.

- 1 Listen and point. / Слухай та показуй.
- 2 Listen and repeat. / Слухай та повторюй.

Lesson

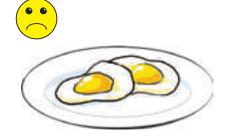
- **3** Listen, point and repeat. / Слухай, показуй та повторюй.
- **4** Ask and answer in pairs. / У парах задавайте питання, давайте відповіді.
- 5 Listen and sing. / Послухай та заспівай.
- 6 Copy and write. / Перепиши питання, напиши відповіді.



Do you like sweets? Yes, I do.



Do you like salad?



Do you like eggs?





Do you like fish?

Do you like lemonade?

Do you like milk?

2

















orange



banana

pear

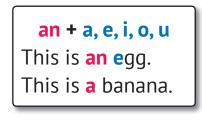
strawberry

cherry

In the garden, in the garden We have a **picnic** in the garden.

> I have apples, apples, apples. I have pears, pears, pears. You have cherries, cherries, cherries And strawberries.

In the garden, in the garden We have a picnic in the garden.



Here you are.

Can I have **a** banana?

Thank you.



- 1 This is <u>a</u> sandwich.
- 2 l've got \_\_\_ pear.
- 3 lt's \_\_\_\_ orange.
- 4 That is cherry.
- I haven't got \_\_\_\_ apple. 5
- 6 This is \_\_\_\_\_ strawberry.
- 1 Listen, point and repeat. / Слухай, показуй та повторюй.
- 2 Point and say. / Покажи та скажи.
- 3 Listen and sing. / Послухай та заспівай.
- 4 Ask and answer in pairs. / В парах запитуйте та відповідайте.
- 5 Copy and write 'a' or 'an'. / Напиши речення з артиклями 'a' або 'an'.







## chicken

**ch**ips, **ch**erry, **ch**air, tea**ch**er, **ch**eese, lun**ch**, sandwi**ch** 



## KID'S MENU

ch

FOOD chicken fish rice eggs carrots tomatoes DESSERTS cheesecake ice-cream yogurt banana apple fruit salad DRINKS orange juice lemonade tea milk hot chocolate

I'm hungry. I am looking at the menu. I like chicken and rice. I like carrots, too. I don't like fish or eggs. I like cheesecakes. I like hot chocolate but I don't like milk.

I like fish and eggs. I don't like carrots. I like ice-cream but I don't like cheese cakes. I like lemonade but I don't like hot chocolate.

- 1 Listen and read. / Послухай та прочитай.
- 2 Read. / Прочитай.
  3 Listen and read. /
- Послухай та прочитай. **4 Read.** / Прочитай.
- **5 Write.** / Напиши.



I'm hungry. I'm looking at the menu. I like ... I don't like ...

4



cucumber









potato



carrot







Yes, here you are. Three tomatoes, please.

Can I have


2 cucumbers?

Thank you.





- 1 Listen, point and repeat. / Слухай, показуй та повторюй.
- 2 Listen and sing. / Послухай та заспівай.
- 3 Listen and repeat. / Слухай та повторюй.
- 4 Act out. / Зіграй роль.



7



2

Bananas for **breakfast**, Bananas for **lunch**. I like bananas! Munch, munch, munch!

REAKEAS

DINNER

UNCH

Bananas for **dinner**, Before going to sleep. I like bananas! They are so sweet!

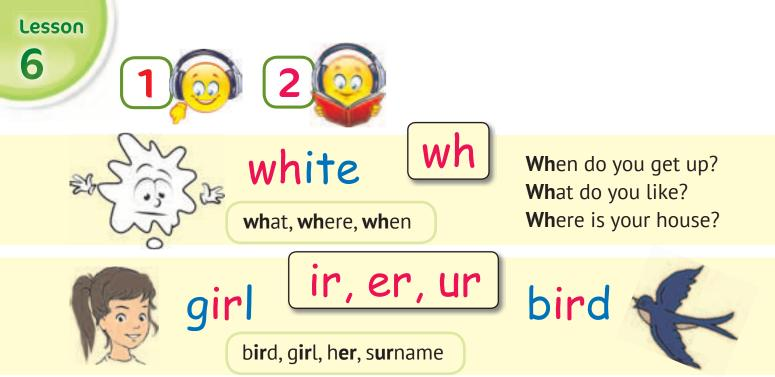
Lesson





- 1 Listen and say the chant./ Послухай та розкажи римівку.
- 2 Listen and point. / Слухай та показуй.
- 3 Listen and repeat. / Послухай та повтори.
- 4 Draw your food. / Намалюй те, що ти їси протягом дня.
- 5 Tell class about your meals. / Розкажи про свої сніданок, обід та вечерю.

- I eat ... for breakfast. I drink ... for breakfast. ... for lunch.
- ... for dinner.







- 1 Listen and point./ Слухай та показуй.
- 2 Listen and read. / Послухай та прочитай.
- 3 Listen and read. / Послухай та прочитай.
- 4 Read and answer. / Прочитай та дай відповіді на запитання.



- 1 What does Max like for breakfast?
- 2 What does he like for lunch?
- 3 What does Max like for dinner?

Hello. My name is Max. My surname is White. I am Tim's friend.

It's lunchtime and I am having fish and chips for lunch. But I don't like fish. I like chicken. In the morning I like milk and a sandwich. I don't like eggs in the morning.

For dinner I like rice and tomatoes. I like tea and a cake for dinner, too.





He's buying a mango, two bananas, three oranges, three lemons and a box of vanilla ice-cream.



Luke's going home.



2

He takes a banana.



He's eating the banana. Yummy!



He meets Pete. "Let's play football."



Luke's playing football.



The sun is shining. It's hot.

A mango, two bananas,

I can make a sundae.

African dream, African dream: Lots of fruit lots of ice cream!

Mix the fruit, one two, three.

It's very good, as you can see.

What about you?

Ref.:

Ref.

5



Oh, no! The ice-cream!




- **1** Listen and point. / Слухай та показуй.
- 2 Listen and read. / Послухай та прочитай.
- 3 Point and say. / Покажи та скажи.
- 4 Act out. / Зіграй роль.
- 5 Listen and sing./ Послухай та заспівай.

Lesson



# REVISION

Lessons 11-12



Name	cucumbers		carrots		orange	
		2			(1)	
Ben	$\checkmark$		$\checkmark$		$\checkmark$	
Ann		$\checkmark$	$\checkmark$		$\checkmark$	

Ben likes cucumbers. But Ann doesn't like cucumbers.

- **1** Draw and say. / Намалюй та скажи.
- 2 Draw the table. / Намалюй таблицю.
- **3** Ask and answer. / Запитуйте та відповідайте.
- **4** Tell the class about your mates. / Розкажи про своїх однокласників.
- 5 Play the game. / Пограй у гру.
- 6 Listen and match. / Послухай та добери.
- 7 Read and answer. / Прочитай та дай відповідь.





**SEASONS AND CLOTHES** 



It's cold.



lt's hot.



It is raining.



It is snowing.

1 Listen, point and repeat. / Слухай та показуй. Потім повтори.

- 2 Listen and sing. / Послухай та заспівай.
- 3 Listen and repeat. / Послухай та повтори.
- 4 Point and say. / Покажи та скажи.
- 5 Ask and answer. / Запитуйте та відповідайте.





Sil

Spring is green.

Summer is bright.

Autumn is yellow.

Winter is white.











- 2 It is cold. Children can ski and skate.
- 3 It is raining. Stay at home and read a book.
- 4 It is not hot. But the sky is blue. It is sunny. The birds are singing.
- It's spring. It's summer. lt's autumn.

- 1 Listen and point./ Слухай та показуй.
- 2 Listen and read./ Послухай та прочитай.
- 3 Listen and read./ Послухай та прочитай.
- 4 Read and match. / Прочитай та добери пору року.
- 5 Read and tell the class what season you like. / Прочитай та розкажи про пору року, яку любиш.

- What season do you like?

 – I like summer. It is hot and sunny. I can ride a bike. I can fly a kite. I can jump and run. I can swim, too. I have holidays in summer. I can go with my mum and dad to my granny!



It's Tuesday. Tracy is counting: one, two, three, four, five, six. In six days she is going on holiday.



TRACY'S CLOTHES








wearing white socks and pink shoes.







Mum! What are you doing, mum?
I'm making sandwiches.



Where is Luke?
 Luke! Luke!



Dad is putting the suitcases in the car.



— I'm looking for Kiki. Kiki! Kiki!



Off we go!
Where is the key?
Oh, no! In my jacket.



Yes? I'm checking the tyres.

TIME

- Dad! Dad?

 Look! She is sitting in the tree.



And whereis the jacket?In the suitcase.

Listen and point. / Слухай та показуй.
 Listen and read. / Послухай та прочитай.
 Point and say. / Показуй та говори.

4 Act out. / Зіграй роль.

# Into Your Portfolio

## Lessons **9-10**



I put on my hat. I put on my shoes. I put on my shirt. I'm ready to move! *Ref.:* Move to the left! Move to the right! I put on my dress. I put on my shoes. I put on my gloves. I'm ready to move!

### Ref.

- I put on my socks. I put on my shoes. I put on my pants. I'm ready to move! *Ref*.
- I put on my skirt.
- I put on my shoes.
- I put on my coat.
- I'm ready to move! *Ref*.

```
    Listen and sing. /
Послухай та заспівай.
    Listen and point Then
```

- 2 Listen and point. Then repeat. / Слухай та показуй. Потім повтори.
- 3 Draw and make your chant. / Намалюй і склади свій чант.
- 4 Say your chant. / Розкажи свій чант.
- 5 Draw your doll's collection for seasons. / Намалюй колекцію одягу на всі пори року для своєї ляльки.
- 6 Tell class what you put on your doll. / Розкажи у що ти одягнеш ляльку в різні пори року.

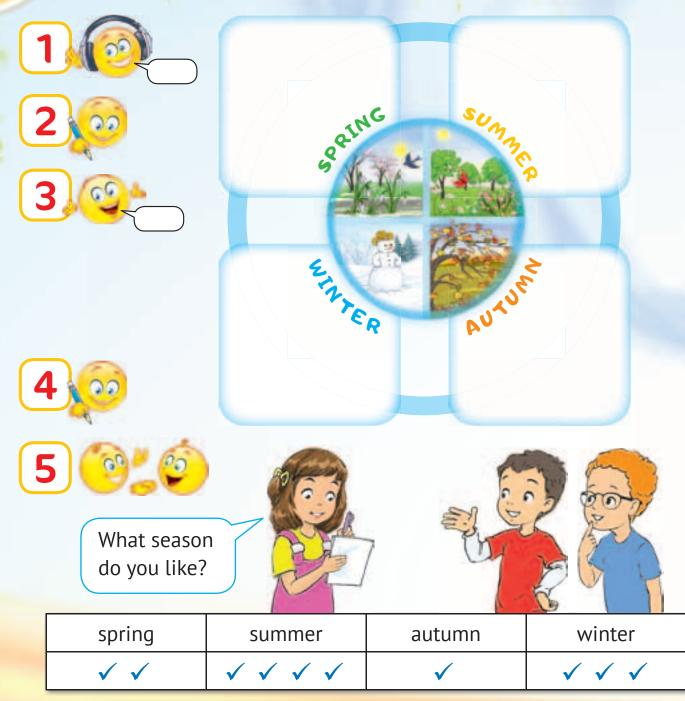
Red hat, white shirt, Blue jeans, black shoes.

Green hat, Pink skirt,

In spring I put ... on my doll. I put ... and ..., too. In summer ...

## Lessons **11-12**

## REVISION



- 1 Listen. / Послухай.
- 2 Copy. Listen again and draw. / Перемалюй схему. Послухай ще раз та намалюй у схемі.
- 3 Tell class about your picture. / Розкажи про свої малюнки.
- 4 Copy the table. / Відтвори табличку.
- 5 Ask 10 mates what season they like. / Опитай десятьох однокласників про улюблену пору року. Tick their answers. / Відміть їхні відповіді у таблиці.
- 6 Tell class about your mates. / Розкажи про уподобання однокласників.
- 7 Ask and answer in pairs. / У парах запитуйте та відповідайте.
- 8 Read and answer. / Прочитай та дай відповідь.

Four classmates like summer. Three ...

What is Jeff wearing?

He is wearing a white shirt, black trousers and black shoes.





Dan Fred

## Ann




Kate



Mike

Lessons



## WINTER MORNING

It's winter morning. I like winter. I am putting my green coat and my brown boots on. Where is my cap? Oh, it's on my bed.

It's cold. But it's sunny. The sky is blue. The sun is yellow. The snow is white. I can make a snowman!



Betty



Look! Bob and I are making a snowman. It is funny! Do you like it?



## **Goodbye Song**

One, two, three, Three, two, one, I love English, It is fun.

> Four, five, six, Six, five, four, Numbers, toys, And there is more.



Colours, pets and animals, Jungle, forest and a farm, Breakfast time, Time for school.

> lt's so fine, lt's so cool.

Seven, eight, nine and ten. SEE YOU NEXT YEAR, BYE TILL THEN!





#### STARTER NICE TO SEE YOU AGAIN!

#### Lesson 1 page 6 task 1

Hello, I am Smiling Sam! Remember me? Here are my friends As you can see. Look at number four – Who is she? Look at number two – Who is he? Look at them and say: Who are they?

#### page 7 task 3

A, B, C, D, E, F, G – Say 'Hello' And smile with me!

G, F, E, D, C, B, A – Say 'Goodbye' And go away!

#### Lesson 3 page 9

task 3 Let's remember all the letters: A, B, C, D, E, F, G Let's remember all the letters: H, I, J, K, L, M, N, O, P Let's remember all the letters: Q, R, S, T, U, V Let's remember all the letters: W, X, Y and Z!

#### **UNIT1 HERE'S MY FAMILY**

#### Lesson 1 page 12 task 1

*Tracy:* Hello! My name is Tracy. My surname is Click.

- *Luke:* Hi! My name is Luke. My surname is Click, too. Tracy is my sister.
- *Mother*: My name is Greta. Tracy and Luke are my children.
- Father: My name is Mick. Mick Click – that's me. Trace and Luke are my children, too.

*Cat:* My name is Kiki. My surname is ... I don't know. Miaow.

#### Lesson 2 page 14 tasks 1, 2

*Tracy:* Hi, everybody! Remember me? I'm a girl. My name is Tracy. I'm a pupil as you can see.

## **Audio Scripts**

I'm seven. I like TV. Luke: I am not seven. I am eight. I am a boy and that is great. My name is Luke. I'm a pupil, too. I like books. What about you?

#### Lesson 3 page 15

task 1

pig, mum, ten, dog, dad **task 2** 

cat, sad, jam; up, fun, run; fox, got, hop; six, big, his; red, hen, pet

#### task 3

am, and, Ann, Sam, ant, stand, clap, has jump, run, duck, mum, up, fun Bob, ox, doll, frog, Tom, Ron is, Jim, milk, Tim, swim, pink, sit Ben, Ted, Ed, bell, pen, Fred

#### Lesson 6 page 18

#### task 1

a [e1] – name, Kate cat – Kate, jam – Jane, dad – game, Sam – name. i [a1] – like, bike six – five, his – kite, sit – ride, pig – nice

#### task 2

Name, game, cake, Kate, snake, plane, take, table, case, Jane. Like, kite, ride, bike, nine, nice, smile, five, Mike, I.

#### Lesson 7 page 19 task 1

Here is a family tree. Look, this is Jim Martin. He is Tracy's uncle. Mr Martin is a doctor. (pause) This is Mrs Martin. She is Tracy's aunt. Mrs Martin is a teacher. (pause) Pam Martin is a little girl. She is five. (pause) Tom Martin is Pam's brother. He is a big boy. He is nine. (pause) Tom and Pam are Tracy's cousins. (pause) Rose Martin is Pam and Tom's granny. (pause) Bill Martin is Pam and Tom's granddad. (pause) They are Tracy's granny and granddad, too.

#### tasks 4, 5

Greta: My name is Greta. I'm a vet. I am at work helping a cat. MIAOW! Mick: I'm at work. My name is Mick. I'm a photographer. Click! Click! Click! Luke: I'm at school, As you can see. Here's my test. Please, help me!

#### Lesson 8 STORY TIME page 20

#### task 1

SUZY IS LOST Suzy: huu... *Tracy:* Hello. Suzy: Hello. *Tracy:* What's your name? Suzv: Suzv. Tracy: What's your surname? Suzy: White. *Tracy:* OK, Suzy White. Where is your mummy? *Suzy:* I don't know. *Tracy:* Where is your daddy? *Suzy:* At work. Huu.. *Tracy:* Where is your brother? Suzy: At home. *Tracy:* Where is your home? Suzy: I don't know. Tracy: OK. That's my house. Let's go. How old are you, Suzy? Suzv: I am four. *Tracy:* You are a big girl. Do you like ice-cream? Suzy: Yes!

#### Lessons 11-12 REVISION page 23

#### task 3

Suzy: What's your name? Tracy: Tracy. Suzy: What's your surname? Tracy: Click. Suzy: How old are you? Tracy: I am seven. Suzy: Where is your mummy? Tracy: At work. Suzy: Where is your daddy? Tracy: At work, too. Suzy: Where is your brother? Tracy: At school. Suzy: Do you like ice-cream? Tracy: Yes.

#### UNIT 2 MY FRIENDS Lesson 1 page 24 tasks 1, 2

One, two.

One, two, three. I like my friend And she likes me.

We laugh together. We go to school. We sing a song. We swim in the pool! Splash!

One, two. One, two, three. I like my friend And she likes me.

We play together. We jump and run. We ride a bike. It's really fun! Yipee!

One, two. One, two, three. I like my friend And she likes me.

#### Lesson 4 page 28

#### task 2

Liz: Who is your friend? Kate: My best friend is Rosie. Vic: Rosie? Who is she? Kate: It is my pet. Liz: Is it a dog? Kate: No, it isn't. It's a cat. It is clever and nice. Liz: It is funny, too!

#### Lesson 5 page 29 task 1

*Tracy:* My best friend is Monica. She is clever.

*Monica:* My best friend is Tracy. She is funny. She is pretty, too. *Luke:* My best friend is David. He is

tall. He is a good friend.

- *David:* My best friend is Luke. He is not tall. He is short. He is clever. *Suzy:* My best friend is my doll
- Stella. She is very pretty. She is clever, too. She can say 'Hello'.

*Pete:* My best friend is my dog Prince. He is big and very clever.

### Lesson 7 page 31

#### task 1

Smiley: This is my friend Taras. Taras likes computer games. He likes Santa Claus and football. He likes parrots. Taras likes ice-cream, too. This is my friend Olenka. She likes books and bikes. Olenka likes birthday parties and cakes. She likes dogs, too.

#### Lesson 8 STORY TIME page 32 task 1

Suzy: Who is this? *Tracy:* My mum. She is a vet. She is nice. *Suzy:* My mum is nice, too. She is a teacher. Who is this? *Tracy:* My dad. He is a photographer. He is funny. Suzy: My dad is not funny. He is a doctor. And who is this? *Tracy:* My brother Luke. He is very clever. He likes books. Suzy: Is this your sister? Tracy: No, this is my friend Monika. She is clever, too. She likes computer games. (The door is opening) Suzy: Pete! Pete: Suzy! Suzy: This is my brother, Pete. He is a big boy. *Tracy:* Hello, Pete. I'm Tracy. Pete: Hello, Tracy. Suzy, let's go home. Mum is looking for you. *Tracy:* Where is your home? Pete: At number ten, the new house. Bye! *Tracy:* Goodbye!

#### Lessons 11-12 REVISION page 35

#### task 1

- A This is my best friend Kristina. She is pretty. She likes dolls. (nay3a)
- B Meet my friend Ann. She is clever. She likes books. *(nay3a)*
- C This is my best friend Pete. He is clever. He likes cars. (*nay3a*)
- D This is my best friend Max. He is nice. He likes planes. *(nay3a)*
- E This is my best friend Meg. She is funny. She likes teddy-bears. (nay3a)
- F Meet my friend Greg. He is clever. He likes bikes. (nay3a)

#### UNIT 3 IN MY CLASSROOM

#### Lesson 1 page 38 task 1

Girls and boys, Point to the door. Girls and boys, Touch the floor.

Girls and boys, Point to a chair. Girls and boys, Touch your hair.

Girls and boys, Point to the window. Girls and boys, Say 'Goodbye' and go.

#### task 4 page 39

1 – blackboard, 2 – table, 3 – chair, 4 – window, 5 – door, 6 – clock, 7 – bin, 8 – floor, 9 – boy, 10 – girl

#### Lesson 2 page 40

#### task 1

Tick-tock, goes the clock. Tick-tock, tick-tock. 1, 2, 3, 4, 5, 6, 7, 8, 9, 10, 11 Now it's 12 o'clock! Tick-tock, tick-tock.

#### Lesson 4 page 42

#### task 1

Vic: What is this? Liz: That is a rubber. Vic: What is that? Liz: That is a ruler.

Vic: What is this? Liz: This is a pencil-sharpener. Vic: What is that? Liz: That is an exercise-book. Vic: What is this? Liz: This is a pencil. Vic: What is that? Liz: That is a paper.

#### task 5

My bag is on my back. My pen is in my hand. My book is on my knees. Come in and join me, please!

My pencil-case is pink. My exercise-book's green. My sharpener is cool. I've got them all at school!

#### Lesson 7 page 45 task 1

- 1 Who are those?
  - They are Tracy and Luke.
  - Where are they?
  - They are in the room.
- 2 Who is that?
  - That is Vic.

- Where is she?
- She is in the garden.
- 3 Who are those?
  - Those are Nick and Ben.
  - Where are they?
- They are in the classroom.
- 4 Who is that?
  - That is Liz.
  - Where is she?
  - She is in the house.

Lesson 8 STORY TIME page 46 task 1 A NEW JOB Dad: Hello! Where is everybody? *Mum:* I'm in the kitchen! Dad: Where is Tracy? *Mum:* She's in the garden. Dad: And Luke? Mum: He's in his room. Dad: Tracy! Luke! Come here! *Luke:* Hi, Dad! What's up? Dad: I've got a new job. *Tracy:* A new job? Dad: Yes. In Africa. *Tracy:* In Africa? We are going to Africa? Dad: Yes. Luke: What about school? *Dad:* No problem. It's only for a month. *Tracy:* What about Kiki? Dad: Kiki is going too. Tracy: Where is Africa? Luke: Far away. I've got a book in

my room. Let's have a look.

#### Lessons 11-12 REVISION page 48

#### task 1

A Those are sharpeners.B This is a floor.C These are rubbers.D Those are shelves.E These are oversize here.

E Those are exercise-books.

- F That is a bin.
- G Those are pictures.
- H This is a door.
- I That is a window.
- J These are rulers.
- K This is a paper.
- L These are pencils.

#### UNIT 4 WE ARE HAPPY!

#### Lesson 1 page 50 tasks 1, 2

I'm happy in the morning. Yes, I am. I'm hungry at noon. Yes, I'm. l'm tired in the evening. Yes, l'm. l'm scared in the dark. Yes, l'm.

#### task 3

*Liz*: Good evening! *Mum*: Good evening, Liz. How are you? *Liz*: I am hot!

*Mum:* Are you thirsty? *Liz:* No, I am not.

*Mum:* Are you hungry? *Liz:* Yes, I am. Thank you.

*Liz:* Oh, mum. I'm tired... *Mum:* It's dark, Liz. Go to bed, dear.

*Liz*: Mu-u-um! *Mum:* Yes, Liz. Are you scared? *Liz:* No, I am not. Let's read this book. *Mum:* Oh, Liz... *Liz:* Please... *Mum:* OK, dear.

#### Lesson 4 page 54 task 1

in – The cat is in the box on – The cat is on the chair under – The cat is under the table.

#### task 2

*Jim:* I can't find my teddy. *Dad:* Look on the shelf.

Jim: It isn't there.

*Dad:* Here it is. It's under your bed. *Jim:* Thanks, daddy.

*Jim:* Are you scared, Teddy? *Teddy:* I'm happy! I'm happy!

#### Lesson 7 page 57 task 1

eleven twelve thirteen fourteen fifteen sixteen seventeen eighteen nineteen twenty

#### Lesson 8 STORY TIME page 58

task 1 A NEW JOB Dad: Here we are! Luke: I am hungry. Mum: It's hot. I'm thirsty. *Tracy:* I'm tired. Are you tired, Kiki? *Kiki:* Miaow!

Dad: This is our house! Let's go inside. Tracy: It's so small. Where is my room? Mum: Your room? That's your bed. Dad: I'm so happy. It's great here!

- Look at the jungle.
- *Tracy:* I'm not happy. I'm sad. I want to go home.
- *Luke:* Look, Tracy! A monkey is in the tree.

*Tracy:* Wow! It's funny!

#### Lessons 11-12 Revision page 58 task 1

- A He is fifteen (nay3a)
- B I am scared in the dark. (naysa)
- C I can't find my pencil. (nay3a)
- D She is 16. (naysa)
- E Santa Clause is under the Christmas Tree. *(nay3a)*
- F Sam is hot. (naysa)
- G The presents are in the bag. (naysa)
- H I'm hungry at noon. (naysa)
- I They are 17. (naysa)
- J We are 18. (*naysa*)
- K I can't find my book. (пауза)
- L She is 13. (*naysa*)
- M I am tired in the evening. (naysa)
- N The car is under the bed. (naysa)
- О He is 15. (пауза)
- P I am happy in the morning. (naysa)
- Q Sam is thirsty. (nay3a)
- R He is 20 (*naysa*)
- S Sam is cold. (nay3a)
- T The dog is on the chair. (naysa)

#### UNIT 5 HOW MANY LEGS?

#### Lesson 1 page 63 task 2

Animal sounds: elephant, lion, parrot, monkey, snake

#### task 3

Ref.:

In the jungle there are animals. In the jungle, can you see? In the jungle there are animals. In the jungle, can you hear?

Look, an elephant! It's big! Look, a giraffe! It's tall! Look, a hippo! It's fat! Look, a monkey! It's small! *Ref.* Listen, a snake! It's long!

Listen, a lion! It's angry!

Listen, a zebra! It's thirsty! Listen, a crocodile! It's hungry! *Ref*.

#### Lesson 5 page 67

task 5

HOW MANY? One, two, three, four, five, Six, seven, eight, nine, ten. How many, how many, how many, How many, how many, how many, How many fingers have you got? How many fingers have you got?

One, two, three, four, five, Six, seven, eight, nine, ten. How many, how many, how many, How many, how many, how many, How many toes have you got? How many toes have you got?

## Lessons 11-12 REVISION page 72

task 1

*Ms Lemmon:* Is this your monster, Jessica?

Jessica: No, Ms Lemmon. My monster has got long hair, four blue eyes, one nose, a long neck, six arms and two short legs.

*Ms Lemmon:* Oh, now I know! This is your monster.

*Jessica:* Yes, that's my monster, Ms Lemmon.

Ms Lemmon: Well done, Jessica!

#### UNIT 6 DOING THINGS

#### Lesson 1 page 74 task 1

You're in bed. Open your eyes. Oh, no! It's late. Run to the bathroom. Wash your face. Clean your teeth. Put on your clothes. Take your schoolbag. Run to school. Stop. Open your bag. No books. Silly you!

#### page 75 task 5

This is the way I wash my face, Wash my face, wash my face. This is the way I wash my face Every day in the morning. This is the way I clean my teeth, Clean my teeth, clean my teeth, This is the way I clean my teeth Every day in the morning.

This is the way I put on my clothes, Put on my clothes, put on my clothes. This is the way I put on my clothes Every day in the morning.

This is the way I go to school, I go to school, I go to school. This is the way I go to school Every day in the morning.

#### Lesson 2 page 76 task 3

Monday morning. Wake up... get up! Seven o'clock. It's seven o'clock. I have to catch the bus!

Tuesday morning. Wake up... get up! Eight o'clock. It's eight o'clock. I have to catch the bus ! Wake up... get up !

Wednesday morning. Wake up... get up! Nine o'clock. It's nine o'clock. I have to catch the bus!

Thursday morning. Wake up... get up ! Ten o'clock. It's ten o'clock. I have to catch the bus! Wake up... get up !

Friday morning. Wake up... get up ! Eleven o'clock. It's eleven o'clock. I have to catch the bus!

Saturday morning. Wake up... get up ! No school today. I'm going to play. I'm going to play ... until Sunday!

### Lesson 7 page 81

task 1, 2

– Is dad fishing?

– Yes, he is.

- Is mum swimming?
- Yes, she is.
- Is Jane talking?
- Yes, she is.
- Is Jim walking?
- Yes, he is.
- Is Ted reading?
- You're kidding!
- No, he isn't.
- Yes, he is!

#### Lesson 8 STORY TIME page 82 task 1

*Tracy:* What are you doing, mum? *Mum:* I'm looking at the photos from Africa. Monica: Let me see. *Tracy:* Look. My brother is looking at the monkeys. Monica: Who is this? *Tracy:* This is Toby and his parrot Lulu. Lulu is sitting on Tobby's head. Monica: What's your dad doing here? *Tracy:* He is reading a story about Boobah and Booboo. *Mum:* And Tracy is making faces. Monica: You are funny! Wow! A crocodile. *Tracy:* Yes, it is sleeping in the river. *Monica:* And your mum is swimming in that river? *Tracy:* No, no, she isn't. She is swimming in the pool. *Monica:* Wow, that looks good! *Tracy:* Toby is eating a sundae. Yummy. We call it the African dream. Mummy, can we make it? Mum: Yes, of course.

#### Lessons 11-12 REVISION page 84 task 1 Ms Lemmon: What's the time? Two

*o*'clock! Where are the children? Jessica...! *Jessica:* I'm here, Ms Lemmon. Look at me! I'm swinging. *Ms Lemmon:* Come here! It's lunch time! Luke...! *Luke:* I'm here, Ms Lemmon! Look at me! I'm climbing a tree! *Ms Lemmon:* Be careful and come here! Elliot...! Ms Lemmon, Jessica, Luke: Elliot... Elliot! Greg: Look! He is sleeping under the tree! Ms Lemmon: Wake up, Elliot! It's

lunch time!

UNIT 7 DO YOU LIKE CARROTS?

#### Lesson 1 page 86 task 1

Nick: Come to my birthday party, Ben. Ben: A birthday party? How old are you? Nick: I'm seven.

*Children:* Happy birthday! These are presents for you. *Nick:* Thank you!

*Mother:* Do you like fruit salad? *Liz:* Yes, I do!

*Vic:* Can I have some lemonade? *Ben:* Here you are.

#### Lesson 4 page 90 task 2

Apples and bananas, *(twice)* Pears and strawberries, *(twice)* I like oranges, *(twice)* I don't like cherries.

Cucumbers and carrots, *(twice)* Mushrooms, tomatoes, *(twice)* I like peppers, *(twice)* I don't like potatoes.

#### Lesson 5 page 91 task 2

I eat toasts and yogurt for breakfast.
I eat an apple, too.
I drink juice for breakfast.
I eat soup and sandwich for lunch.
I eat chicken, too.
I like fruit salad for lunch.
I eat potatoes, tomatoes and cucumbers for dinner.
I like a cake, too.
I drink tea for dinner.

#### Lesson 7 page 92 task 3

Does Tracy like hot chocolate? – Yes, she does. Does Luke like hot chocolate? – No, he doesn't. Does Liz like hot chocolate? No, she doesn't.
Does Ben like pears?
No, he doesn't.
Does Vic like yogurt?
Yes, she does.
Does Nick like pears?
Yes, he does.

#### Lessons 11-12 REVISION page 99 task 6

The king likes potatoes. The king says, "Can I have some potatoes, please?" The queen likes chicken. The queen says, "Can I have a chicken, please?" The prince likes soup. The prince says, "Can I have some soup, please?" The princess likes sweets. The princess says, "I don't like potatoes. I don't like chicken. I don't like soup. Can I have some sweets, please?"

#### UNIT 8 SEASONS AND CLOTHES

#### Lesson 1 page 100 task 3

Vic: When is your birthday, Ben?
Ben: It's in summer.
Liz: I like summer. It is hot. I like summer holidays.
Ben: When is your birthday, Vic?
Vic: My birthday is in autumn. I don't like autumn. It is raining. Is your birthday in autumn, Liz?
Liz: No, it isn't. It's in winter. Do you like winter?
Vic: Well, yes, I do. It's cold, but I

like when it is snowing.

Nick: And my birthday is in spring. Listen! We've got our birthdays in all of the seasons: winter, spring, summer and autumn! Liz: Wow! That's great!

#### Lesson 4 page 103 task 2

A jacket, sandals, a bikini, jeans, a T-shirt, a mask, trainers

#### task 3

TRACY'S CLOTHES Tracy's packing her suitcase. What is she putting in her suitcase? Her orange sandals and violet trainers, her blue jeans and brown jacket, her red T-shirt, pink bikini and ... a mask.

#### page 104

task 4

A T-shirt, a cap, shorts, a jacket, trainers, jeans

#### task 5

Luke is packing his suitcase. What is he putting in his suitcase? His black jeans and orange trainers, his white T-shirt and yellow jacket, his green shorts and blue cap.

#### Lesson 5 page 105 task 2

T-shirt, trousers, socks and shoes. What are you wearing today? T-shirt, trousers, socks and shoes. I'm wearing a dress today.

Sweater, scarf, hat and boots. What are you wearing today? Sweater, scarf, hat and boots. I'm wearing a jacket today.

#### Lesson 7 page 107 task 1

It is sunny. Jessica is wearing a white T- shirt and a yellow skirt. It is raining. Jessica is wearing a green jacket and blue jeans. She has got a red umbrella, too. It is cold. Jessica is wearing a pink coat, a blue cap and black boots.

#### Lessons 11-12 REVISION page 110 task 1

It's spring. It's sunny. Ronnie is wearing his green jogging suit and an orange cap.

It's summer. It's very hot. Ronnie is wearing his favourite red T-shirt and blue shorts.

It's autumn. It's raining. Ronnie is wearing his yellow raincoat and yellow boots. He has got a yellow umbrella, too.

It's winter. It's very cold. Ronnie is wearing his blue coat, an orange scarf and an orange cap and... Ronnie! Where are your boots?! *Ronnie:* Achoo, achoo!