

Тетяна Будна

# Англійська мова



УДК 811.111(075.2) Б 90

Рекомендовано Міністерством освіти і науки України (наказ Міністерства освіти і науки України від 16.01.2021 р. № 53)

#### ВИДАНО ЗА РАХУНОК ДЕРЖАВНИХ КОШТІВ. ПРОДАЖ ЗАБОРОНЕНО

#### Будна Т. Б.

Б 90 Англійська мова. English: підручник для 4 кл. закладів загальн. середн. освіти (з аудіосупроводом) / Т. Б. Будна. — Тернопіль: Навчальна книга – Богдан, 2021. — 120 с.: іл.

ISBN 978-966-10-6422-4

Підручник за своїм змістом відповідає Державному стандарту початкової освіти та типовим освітнім програмам. Для учнів 4 класу.

> Охороняється законом про авторське право. Жодна частина цього видання не може бути відтворена в будь-якому вигляді без дозволу видавництва.

Завантажуйте безкоштовний інтерактивний додаток, використовуючи детальну інструкцію, за посиланням: https://bohdan-books.com/upload/data\_files/tmp\_catalog/audio\_english\_4kl.zip



Tex. підтримка: (0352) 52-06-07, 067-352-09-89; admin@bohdan-digital.com

- © Будна Т.Б., 2021
- © Навчальна книга Богдан, виключна ліцензія на видання, оригінал-макет, 2021

ISBN 978-966-10-6422-4

#### Умовні позначення:









- Game. Гра.



Workbook. Робочий зошит.
 Multimedia app.

Мультимедійний додаток.

## **CONTENTS**

Vocabulary	Structures		Skills
	HELLO, F	RIENDS! pp. 6-7	
	UNIT 1 ALL	ABOUT ME pp. 8	-17
Greetings Names Countries We/You/They are We/You/They are This is Things Jobs I/we/you/they've got He/She's got He's/She's a/an The girl's granny The boys' uncle is Who is a vet? What does he/she do?		the verb 'to be' 'a/an' with jobs 's for possession the verb 'to have'	Listening: identifying the people, things, objects Reading: words; short stories Speaking: greeting and introducing; naming the things; asking and answering about name, age, country, family and jobs Writing: a personal poster
		OOL LIFE pp. 18	-27
Subjects School things Days of the week Action verbs in the lessons Classroom language School rules School event Adjectives  Let's start our lesson. May I come in? Excuse me I really like What's your favourite subject? I like I don't like Do you like?		modal verb 'may' Present Simple for routine actions	Listening: identifying the correct phrase, correct statement  Reading: words and descriptive texts  Speaking: telling about school; the lessons  Writing: a letter about a school event; a school rules list
	UNIT 3 MY	HOME pp. 28-3	37
Types of houses Rooms Things in the house and in the flat Furniture Prepositions	This is a house. These are women. There is a in the flat. There are some in the house. There isn't / aren't any	cardinal numerals There is/are basic prepositions of place	Listening: identifying the place; listening for the specific information Reading: words; phrases; short descriptive texts Speaking: asking and answering about houses and flats; speaking about favourite room Writing: a description; a list of things
		AND HEALTH pp	
Names of sports and games Sportswear	What are you doing? I'm running quickly. He/She's playing badly.	adverbs Present Continuous	Listening: listening for specific information Reading: words, phrases; a descriptive text

Sports equipment Names of illnesses Hygiene words Action words Commands School sports event	They/We/You're playing. She plays tennis every day. — She's playing volleyball now.	Present Continuous vs. Present Simple	Speaking: describing games and sports; speaking about health basics and personal hygiene; giving commands; describing school sports events Writing: a short description of a favourite sport
	UNIT 5 NEW YEAR	AND CHRISTMAS	pp. 50-55
Christmas and New Year's Day words Holiday greetings Requests	Please, bring me Merry Christmas! Happy holidays!	Present Continuous Present Simple	Listening: listening for specific information Reading: words, an informative text Speaking: talking about holiday preparations; describing New Year's Day and Christmas celebration Writing: a personal letter to Santa Claus
	UNIT 6 OUR WONI	DERFUL WORLD F	pp. 56-65
Nature Nature protection World's geography Travelling Prepositions Verbs Imperatives	The ocean is bigger than the sea. Everest is the highest mountain in the world. Travel across Sail down	comparative and superlative adjectives	Listening: identifying the place; listening for specific information; a song Reading: words, riddles; a narrative text; a travelling brochure  Speaking: speaking about geographical features; comparing things; speaking about saving the planet  Writing: writing a travelling leaflet
	UNIT 7 SHOPS A	ND SHOPPING pp	. 66-75
Types of shops Clothes Food items Currency Doing shopping	It's the best shop in the city. The red dress is more beautiful than the blue dress. There's some bread in the bag. Is there any rice in? There aren't any sweets	comparatives and superlatives long and irregular adjectives 'some' and 'any' in questions and negative statements	Listening: listening for specific information; identifying the words Reading: words, stories, a narrative text Speaking: describing the clothes; speaking about shopping and food preferences; comparing items Writing: a shopping list

	UNIT 8 FRE	EE TIME pp. 76-	85	
Day off words City festivities A visit to a museum Entertainment in the Kids' centre Party words Birthday traditions	City festivities A visit to a museum Entertainment in the Kids' centre Party words Birthday  There were many We visited a They didn't walk Did you like?  regular and irregular verbs There was/were		Listening: distinguishing the sequence of actions Reading: words, short adverts Speaking: talking about the city festival; asking and answering about the party, reporting about preferences Writing: a short report of the trip; completing texts with necessary words	
	UNIT 9 HAPF	Y HOURS pp. 86	6-93	
Favourite books Popular cartoons Mother's Day words Easter vocabulary Imperatives	Let's go! My favourite cartoon is Last Friday I watched	Present Simple Past Simple regular and irregular verbs expressing likes and dislikes	Listening: identifying the pictures; listening for specific information Reading: short narrations Speaking: expressing likes and dislikes; talking about things on holidays Writing: completing texts with necessary words	
	UNIT 10 TRA	VELLING pp. 94	-103	
Compass Transport Ways of travelling City and country life In the café The UK Ukraine Symbols Exclamations	I am going to What are you going to do? Can I have ?	'be going to' for expressing future plans and intentions	Listening: identifying the pictures; listening for specific information  Reading: words, a gapped text  Speaking: making orders and responding to suggestions; asking and answering about the party, speaking about plans for travelling  Writing: a café review	
	104-108			
A Fairy Tale pp. 109-112				
Picture Dictionary pp. 113-119				

## Hello,

- 1. Listen and chant.
- 2. Listen and point.



- 1. Annie, 8 England English
- 2. Zoriana, 10
  Ukraine
  Ukrainian
  - **3.** Polina, 12 Spain Spanish
- 4. Lucas, 11
  Poland
  Polish
- **5.** Vlad, 9 Ukraine Ukrainian
- 6. Tom, 13 the USA American
- **7.** Amala, 10 India Indian
- 8. Mia, 11 China Chinese





### **Friends!**



3. Look and say.

Amala is from India. Lucas is from Poland.

4. Talk with a friend.

What are the kids' names?



How old are they?

Where are they from?





Hello, neighbours! Hello, friends!' Welcome boys and girls! We're from different countries From around the world.

Amala is from India. Vlad is from Ukraine. Mia is from China. Polina is from Spain. Lucas is from Poland. Tom's from the USA. Annie is from England. Zoriana's from Ukraine.

Welcome boys and girls! Hello to everyone! It's time to learn English And have a lot of fun.



- 2. There are one / two new pupils in the class.
- 3. Emily is from London / Kent.
- 4. Zoriana and Vlad are from Ukraine / Scotland.
- 4. Look and say.

Britain / British England / English Scotland / Scottish Wales / Welsh

He's from Britain. He's British.





#### All About Me



#### 1. Listen and read.



Hi, I'm Vlad. I'm nine and I'm from Sumy, in Ukraine. This is my school and these are my friends Max and Artem.





This is Annie. She's my pen' friend. Annie is eight years old and she is from Oxford, in England.

This is Oxford University. Annie wants to study in it.

#### 2. Grammar Focus.

<u> </u>		F	Be: Present Simple
+	-	?	oc. 1100cm ompic
l am/'m	l am not/'m not	<b>Am</b> 1 ?	Yes, I am. No, I am not.
He She <b>is/'s</b> It	He She <b>is not/'s not</b> It	he ? Is she ? it ?	Yes, he is. No, he is not/isn't.
We You are/'re They	We You are not/'re not They	we ? Are you ? they ?	Yes, we are. No, we are not/aren't.

#### 3. Fill in am, is or are.

- 1. I from Ukraine.
- 2. These my friends Max and Artem.
- 3. My friend Annie from Oxford.
- 4. \_\_\_\_\_ Oxford in England? Yes, it \_\_\_\_\_.
- 5. \_\_\_\_ she nine years old? —

No, she \_\_\_\_ not. She \_\_\_\_ eight.

#### 4. Talk with a friend.

- 1. Have you got a pen friend?
- 2. Who is your pen friend?
- 3. How old is he / she?
- 4. Where is he / she from?



#### All About Me

Lesson 3



#### 1. Listen and repeat.



India



hopscotch/ nondi

 $\bigstar$ 

#### 2. Look and read.



Hello, I'm Amala.



Welcome to my website. I'm ten years old and I'm from Intur. It's a small village in India.

I haven't got any brothers or sisters, but I've got two cousins, Radna and Sashi.

I've got three best friends. They are Lina, Devi and Jay. We play hopscotch together. We call it nondi in India.

#### 3. Grammar Focus.

			Have got
+	-	?	
I have got/ 've got	have not got/ haven't got	Have   got ?	Yes, I have. No, I have not.
He has got/ She 's got	He She has not got/	he got ? Has she got ? it got ?	
We You have got/ 've got They	We You have not got/ haven't got They		Yes, we have. No, we have not/ haven't.



#### 4. Make up sentences. Use the correct form of 'have got'. Write.

Mary / two brothers — Mary has got two brothers.

- 1. Amala / two cousins
- 2. She / sisters or brothers
- 3. Amala / three friends
- 4. They / a skateboard
- 5. Devi and Jay / a scooter
- 6. Her cousins / a bike

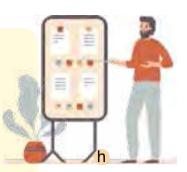
Lesson 4 All About Me

### 1. Listen and repeat. Match.



- 1. policeman
- 2. artist
- 3. programmer
- 4. manager

- 5. car mechanic
- 6. taxi driver
- 7. actress
- 8. nurse















2. Grammar Focus.

Candy's dad is an actor. Andy's mum is an artist. Articles. Possessive forms
The girls' granny is a farmer.
The boys' aunt is a manager.



3. Make up sentences. Write.

Sally / mum / nurse — Sally's mum is a nurse.

- 1. Tom / cousin / manager
- 2. Mary / husband / car mechanic
- 3. Ben / daughter / student
- 4. Bohdan / uncle / policeman
- 5. The girls / nephew / taxi driver
- 6. The boys / aunt / actress

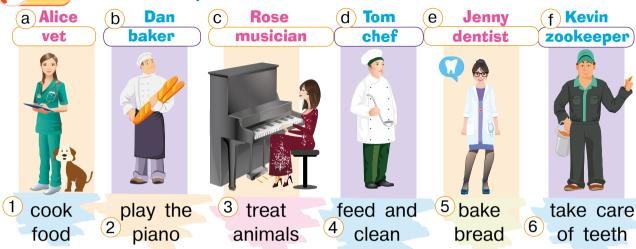


4. Write about you.

My mum is a programmer. My dad is a ... .



#### 1 Listen and repeat. Match.



animals

treats dog

#### 2. Look and say.

Who is a vet? — Alice. What does she do? — She treats animals.

## 3. Listen, read and fill in.

Freddie is at home with his pet Fluffy when he sees that Fluffy isn't well. He doesn't or play today. Freddie calls Annie's dad. He is a ... He is very kind to animals. Annie's dad comes and \_\_\_\_\_ Fluffy. Soon Freddie and Fluffy are in the again.



vet

run

park

#### 4. Match. Speak about Freddie and his pet.

- 1. Freddie is A is a vet.
- 2. Fluffy is B Annie's friend.
- 3. Annie's dad C play again.
- 4. Freddie and Fluffy D Freddie's pet.

#### 5. Talk with a friend. Ask and answer.

- What do you want to be?
- I want to be a dentist.
- What does Sally want to be?
- She wants to be a vet.

#### Listening



1. Listen and repeat.

Paris — France

Berlin — Germany

Madrid — Spain



2. Listen and choose the correct picture.









3. Listen again and choose the correct answer.

- 1. Dave is from ... .
  - A Germany
  - **B** Spain
  - C Great Britain
- 2. Dave has got ... .
  - A a cousin
  - B a nephew
  - C a sister
- 3. Greg's mum is ....
  - A a manager
  - B a nurse
  - C a teacher

- 4. Greg lives in ... .
  - A Madrid
  - B Berlin
  - C Paris
- 5. Alice speaks ... .
  - A French
  - **B** English
  - C Spanish and English
- 6. Alice's dad is ...
  - A a taxi driver
  - B a car mechanic
  - C a chef

#### 4. Mark the sentences true (T) or false (F).

- 1. Dave lives in London.
- 2. Dave's mum is a chef.
- 3. Greg has got a brother and a sister. .....
- 4. Greg's grandpa is a car mechanic.
- 5. Alice speaks Spanish. ..... 6. Alice's family is from Spain. .....

#### Reading

#### 1. Listen and read.



Hi, I'm Amy. I'm nine years old and I'm from England. This is my tortoise Flippy. I haven't got any brothers or sisters, but I've got a lot of friends! My best friends are Pete, Lucas and Polina.

Hi there! I'm Pete. I'm ten years old and I'm from Wales. My hobby is football. Nick and Paul are my best friends. We are in the same class. We play football together.



Hello, I'm Polina. I'm twelve. I'm from Spain. I've got two sisters. We've got a dog. Its name is Buddy. Now I'm in the park with Buddy.

Hello, I'm Lucas. I'm eleven years old. I'm from Poland, but I'm at school in England. I've got a brother and a sister. This is my scooter. It's really cool!

#### 2. Tick ( $\checkmark$ ) the correct answer.

	Amy	Pete	Lucas	Polina
1. Who is from Spain?				
2. Who likes football?				
3. Who has got a tortoise?				
4. Who is eleven years old?				

#### 3. Correct the wrong sentences. Write.

Amy is ten. — No, Amy isn't ten. She is nine.

- 1. Amy has got a big family.
- 2. Pete likes to ride a scooter.
- 3. Lucas is ten years old.
- 4. Polina is at school now.

#### Lesson 8

#### Writing

#### Complete a poster about you.



#### **Speaking**

#### 1. Ask and answer in pairs. Use the words from the box.

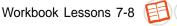
Family	Pets	Objects
sister	dog	smartphone
brother	cat	scooter
cousin	tortoise	ball

Have you got a brother? — Yes, I have. / No, I haven't.

#### 2. Talk with a friend.

What's your pet?

Where are you from? How old are you? Who are your best friends? What's the number of people in your family? What's your favourite game?



#### Let's Play

#### Play a guessing game.

	Amala	Zoriana	<b>David</b>	Kelly	Artem	Hao
Age	10	10	9	11	9	11
Country	India	Ukraine	England	India	Ukraine	China
City / Village	Intur	Poltava	London	Mumbai	Vesniane	Beijing
Best friends	3	2	1	5	3	4
Job	musician	zoo keeper	chef	dentist	policeman	baker
Favourite activities	play nondi	go skipping	ride a scooter	ride a bike	play	do karate

- 1. Ask and answer.
- Are you from England?
- No, I'm not.
- Are you from India?
- Yes, I am.

#### 2. Describe. Guess who it is.

- This is a boy. He has got three best friends. He wants to be a policeman. He likes playing football.
- Is this Artem?
- Yes! You're right!

- Are you ten?
- No, I'm not. I'm eleven.
- You're Kelly.
- Super!

#### 3. Talk with a friend. Ask and answer.

- 1. Where's Hao from?
- 2. Does he live in a village?
- 3. How old is he?
- 4. How many friends has he got?
- 5. What does he want to be?
- 6. What's his favourite activity?

#### Lesson 10

#### Let's Sing!

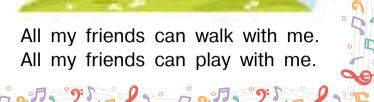
### 1. Listen and sing.

#### **Friends**

I don't walk alone. I don't walk alone. I have my friends. I don't play alone. I don't play alone. I have my friends.



All About Me





#### 2. Look and sing again.







#### **Project**



#### 1. Make a poster "It's Me!".

- 1. Make riddles about you.
- 2. Guess the answers.



















inside

hurry up

Hurry up.

#### 2. Listen and read.



4



**(3**)



3. Listen and repeat. Read.

Good morning, class! Let's start our lesson. Sit down, please. Listen and look. Please, boys and girls, Open your books. Look at the poster. Let's count. Great! Open your exercise books.

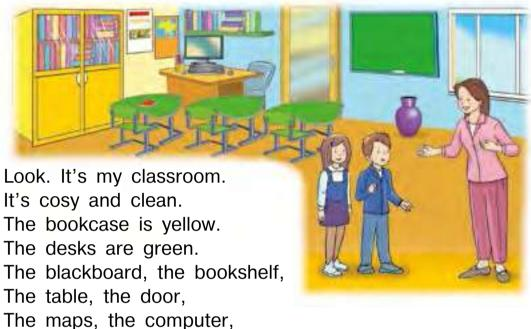
Write down the date.

#### 4. Talk with a friend.

- Hello. Nice to meet you.
- Hi. Nice to meet you, too.

Lesson 2 School Life

1. Listen, point and repeat.



- 2. Listen and read. Change the highlighted words and practise with a friend.
  - Good morning, everyone.
  - Good morning, teacher!
  - How are you today?

The vase on the floor.

- We are fine, thank you.
- I'm happy to hear that. It's great to see you again.
- May I open the window?
- Certainly. It's very hot in the classroom today.
- 3. Grammar Focus.

May

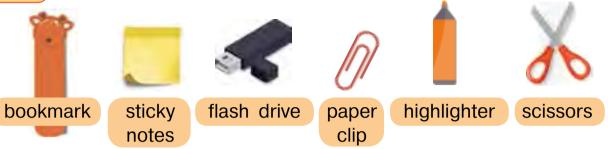
May I come in? — Yes, you may.May I open the window? — Certainly.

- 4. Talk with a friend.
  - May I open the door?
  - Yes, you may.

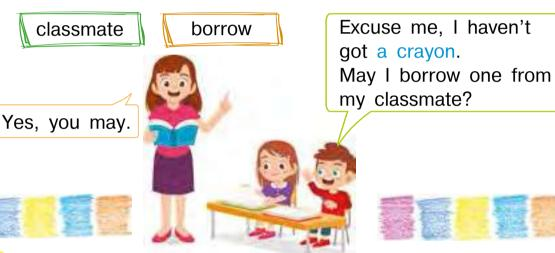


School Life Lesson 3

1. Listen and repeat.



2. Listen and read. Talk with a teacher.



3. Listen and match.



Zoriana, please, come to the board.



Please, write the days of the week.



Well done! You may go back to your place.

4. Work in groups. Play a game "School Things".




Say what you've got in your schoolbag.













Lesson 4 School Life

### 1. Listen and repeat.

MON	Maths	English	Ukrainian	PE	IT
TUE	Music	Health Basics	Crafts	Science	Art

#### 2. Listen and read.

What's your favourite subject?

I like English very much.



I really like science. It's so interesting. What about you?

Break time is over. Let's go back into the classroom.

Procent Simple

#### 3. Grammar Focus.

_				Fresent Simple
	+	-	?	
	I/we/you/they	I/we/you/they	Do I/you/we/they	Yes, we do.
	like music.	don't like maths.	like English?	No, we don't.
	He/she/it	He/she/it doesn't	Does he/she/it	Yes, he does.
	like <b>s</b> music.	like maths.	like English?	No, he doesn't.

#### 4. Read and choose the correct word.

- 1. What's your favourite subject? I really *like / likes* health basics. It's so interesting.
- 2. We *don't | doesn't* like science. It's so boring. And what about you?
- 3. Andy don't / doesn't like music. He really like / likes PE.
- 4. Do / Does you like art? Of course, I do / does. It's so exciting.

#### 5. Talk with a friend.

- I like IT. It's so interesting. And what about you?
- I like...

School Life Lesson 5

#### 1. Listen and repeat.











break

keep clean

text

lose


throw rubbish

#### 2. Listen and read.

#### **OUR SCHOOL RULES**

We walk at school.	We <b>never run</b> .
We look after our things.	We don't break or lose our things.
We are friendly with classmates.	We <b>are never</b> rude.
We <b>keep</b> our classroom clean.	We <b>don't throw</b> rubbish.
We <b>come</b> to school on time.	We are never late for school.
We <b>use</b> smartphones after classes.	We don't text in class.

#### 3. Listen and repeat.



noise



pick up



drop



be quiet

4. Listen and read. Change the highlighted word and talk with a friend.



- Please, be quiet.



- I'm sorry, I dropped my pencil case.

- It's OK. Please, pick it up.

5. Ask your parents about rules in their schools. Compare them with your school rules. Present the results to your classmates.

At my parents' school they ... .

At our school we ... .

#### School Life

#### Listening

1. Listen and repeat.









schoolyard

cafeteria

have a snack

smell











- 3. Listen again. Mark the sentences true (T) or false (F).
  - 1. Ben and Meg are in the schoolyard.....
  - 2. Mia and her friends are hungry.
  - 3. Andy likes spaghetti for lunch. .....
  - 4. Vlad and Zoriana want to have dinner after school. ....

.....

#### Reading

1. Listen and read.

Нарру Children Day!

#### Dear Amala,

Today is November, 17. It's Children's Day in our school. All the kids are happy.

On this day we don't have lessons in our classrooms. We go to the playground.

Do the teachers give us tests on this day? No, we usually listen to the stories or watch films.

There is also a special assembly for children. After the assembly there are funny shows. On this day we wear colourful clothes. We dance, sing and play games. We have fun all day long. Do you have Children's Day at your school?

Write me soon.

Tom

2. Read exercise 1 again and put the pictures in the logical order.













3. Read again and complete the sentences.

They have lessons in	the They like to listen to the
and watch	There is a special
for kids.	
There are funny	The kids wear colourful
They have a	II day.

#### 4. Correct the sentences. Write.

- 1. Children's Day is in winter.
- The children have lessons in the classroom.
- 3. They write letters in the lessons.
- 4. On Children's Day they wear uniforms.

¹ special assembly — особливе зібрання

### Writing

#### Complete the letter with the missing words.

New message		_ 🗆 X		
To Subject	playground classroom T-shirt	show school happy		
Hi Antony,	1 Offit	парру		
How are you?				
I'm because it's Children's Day today. We don't have				
lessons in the We listen to the stories in the				
and watch a funny in the school hall.				
I like this day because I can wear my favourite pink and				
green jeans.	- 1 H A			
What holidays do you have in your		200		
Love,		现下		
Mia	20011			
Send	Ø	◎ î   🕶		

#### **Speaking**

#### Read and match. Ask questions and give answers.

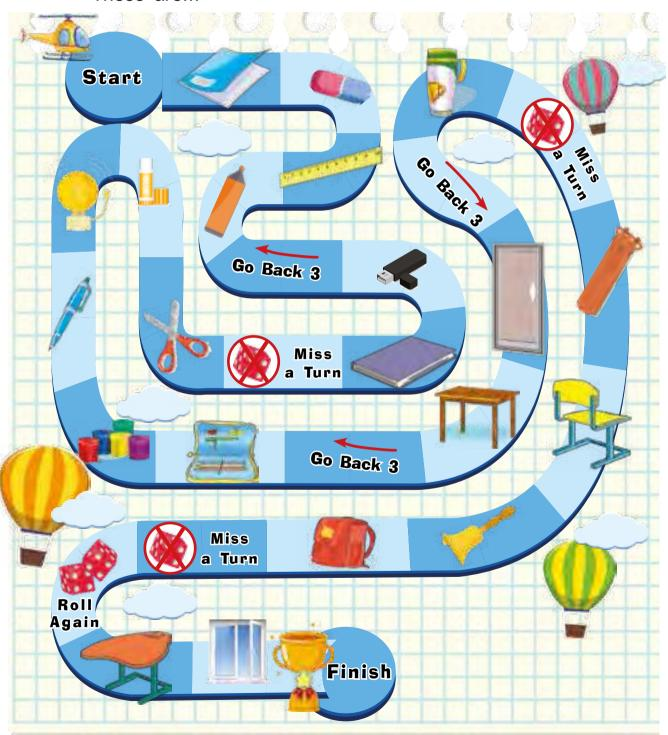
1	What's your teacher's name?	Α	Science.
2	What's your favourite lesson?		A lunchbox and a pencil
			case.
3	What is there on your desk?	С	Miss Mellory.
4	What have you got in your bag?	D	Play games.
5	Where do you have lunch?		In the cafeteria.
6	What do you do in the school		Children's Day.
	playground?		
7	What do you do in the PE	G	The scissors and a flash
	lessons?		drive.
8	What day is special in your	Н	Run and jump.
	school?		

#### Let's Play

Throw a dice. Move. Name the things.

This is a...

These are...



# Lesson 10

#### Let's Sing!

# 1. Listen and sing.

School, school, I go to school, school, I go to school.

I read at school, I write at school, I play at school. It's so cool.

I count and laugh, I learn and play, I go to school Every day. School, school, I go to school, school, I go to school.

I've got my pen,
I've got my book,
I've got my favourite notebook.
If I don't take my things today,
I cannot read, and write, and
count, and learn, and play.



School Life



#### 2. Say what you do at school every day.



#### **Project**



- 1. Write the days of the week and the names of your lessons.
- 2. Colour, cut out and glue.

#### 2. Present your poster to other groups.











2. Listen and read.

Look, this is my new house.

There are four on (3) the ground floor and six on the first floor.

How many rooms are there?

and nice! (2)

So big

Yes. We built it last year.



When can we see it?



- 1. The boy lives in his old house.
- 2. His parents built the house last week.
- There are three floors in the house.
- 4. The children were in the boy's house yesterday.



big / small old / new nice / ugly tidy / messy

- Do you live in a(n) \_\_\_\_\_ house?
- No, my house is ...

#### Lesson 2

1. Listen and repeat. Look and say.





My Home



cottage

hut

villa

block of flats

Numerals

skyscraper

They live in a new cottage.

2. Grammar Focus.

one — the first
two — the second
three — the third
four — the fourth
five — the fifth

six — the sixth
seven — the seventh
eight — the eighth
nine — the ninth
ten — the tenth



3. Look. Ask and answer.

What floor does Ann live on? — She lives on the fourth floor.



#### 4. Match. Fill in the missing words.

- 1. Sheila lives in a nice \_\_\_\_\_ on the beach.
- 2. You can see much grass around his \_\_\_\_\_.
- 3. The king built this \_\_\_\_\_ many years ago.
- 4. Ben's grandmother lived in a \_\_\_\_\_ near the forest.







#### 1. Listen and act out.



Ben: Have you got a room of your own? Meg: Yes, I have, but it's not very big. It's small and tidy. There's only a bed and a chair in it. Have you got a room of your own?

Ben: No, I haven't. I **share** a room with my sister.

#### 2. Ask your classmates and fill in the table.

	shares the room	doesn't share the room	a big room	a small room	a tidy room	a messy room
Ben	✓					
Meg		✓		✓	✓	

#### 3. Say how many rooms you have got. Name them.

I've got three rooms in my flat / house. I've got a bathroom in my flat / house.

#### 4. Grammar Focus.

There is. There are

There is a bedroom in my flat.

There are two bedrooms in my house.

There is no sitting room in my flat.

There are no halls in my house.

#### 5. Help Candy tell the story about her house. Fill in is or are.

- 1. There \_\_\_\_\_ two bedrooms in the house.
- 2. There \_\_\_\_\_ three doors in the hall.
- 3. There \_\_\_\_\_ no windows in the hall.
- 4. There \_\_\_\_\_ a kitchen in the house.
- 5. There \_\_\_\_\_ a sitting room in the house.
- 6. There \_\_\_\_\_ a big bathroom in the house.
- 7. There \_\_\_\_\_ a lot of windows in the house.

My Home Lesson 4

1. Listen and repeat.

chimney

attic

stairs

garage door

driveway



roof

basement

fence

#### 2. Look and say Yes or No.

- 1. There are two basements and an attic in the house.
- 2. The stairs lead to the chimney.
- 3. There's a car in the driveway.
- 4. The garage door is open.
- 5. There's a long fence behind the house.
- 6. There's no chimney on the roof.

#### 3. Read and put the parts of the text in order.

There is also a big garden and a yard in front of the house. I like our house very much.

We live in a house. Our house is big. There are two floors in it. There are six rooms in our house. There is a sitting room, two bedrooms and a big hall on the ground floor. There are children's rooms and my father's study on the first floor. light. There is a bed, a desk, a chair and two bookshelves in my room. In the evening our

family likes to play games and watch TV in the sitting room.

My room is on the first floor.

I have got two big windows

in it. My room is big and

4. Talk with a friend. Retell the text.

d

Malle





fireplace	cushion	clock	carpet

sofa	( ) photo	( ) plant	shelf
Jooia	Prioto	Plant	U GITOII

2. Your friend didn't visit the Wilsons. Tell him / her about their sitting room.

There's a \_\_\_\_\_ in their sitting room.

There are \_\_\_\_ in their sitting room.

3. Grammar Focus.

Is there? Are there?

Is there a piano in your house? —
Yes, there is. / No, there isn't.
Are there any books in your sitting room? —
Yes, there are. / No, there aren't.


4. Work in pairs. Make a list of things in your sitting room. Let your friend guess what you have got in it.



#### Listening

#### 1 Look and say.

The robot is in front of the chair. — Picture 1.









in front of opposite behind next to on





#### My Bedroom

My bedroom is opposite my \_\_\_\_\_ room. It's very big. I've got a comfortable \_\_\_\_ and I've also got a nice \_\_\_\_\_.

The desk is in front of the \_\_\_\_ so I do my homework there. There are three long \_\_\_\_ next to my desk. I put my books on them. There are some great \_\_\_\_ of my favourite pop singers and film stars on the walls.

It's a really nice bedroom, but I don't like the \_\_\_\_\_ on the floor. It's pink and I hate pink!

desk posters parents' window bed carpet shelves

#### 3. Read. Choose the correct answer.

- 1. The bedroom isn't small / big.
- 2. There is a bed / shelves in the room.
- 3. The desk is *next to / in front of* the window.
- 4. There are many toys / books on the shelves.
- 5. There are posters / pictures on the walls.
- 6. The pink carpet is on the floor / wall.

#### **84 4.** Play a guessing game.

- Where's your dog?
- It's opposite the house.



# My Home Reading



1. Listen and read. Choose the title.

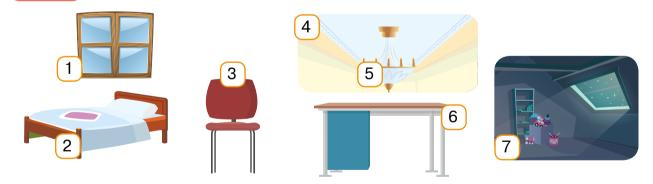
- a) A House in the Village
- b) An Unusual House
- c) A Big House



Every day hundreds of people come to see this strange house in Bukovel. What's unusual about it? It's upside down! The first room you come to is the attic. When you go upstairs, you can see tables, chairs and beds on the ceiling. When you look down, you see lights that come up from the floor.

In winter, spring, summer and autumn this house is open for people. Tourists take unusual pictures there and share with friends and family on the Internet.

2. Name the pictures. Use the words from the text.



- 3. Read the text from exercise 1 again. Mark the sentences true (T) or false (F).
  - 1. People like to visit this place.
  - 2. Tourists cannot see this house in winter.
  - 3. There are no windows in this house.....
  - 4. Tourists can live in the house.
  - 5. There are many lights on the ceiling.

#### Lesson 8 Writing

Write a letter to your friend. Describe your house / flat.

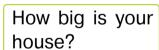


My house / flat is ... . It's got ... bedrooms and ... . It's also got ... . There's a .... There are ... .



#### **Speaking**

Ask and answer with a friend.

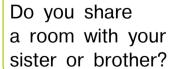


Is there a fireplace in your house?

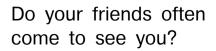


What is there in your room?

Have you got a garden?




Do you live in a house / in a flat?



What do you like to do in your room?



## **HOUSES SPINNER GAME**



- 3. Spin it and say the word quickly.

## My Home

## Let's Sing!



## 1. Listen and sing.

I need a new house. I need a new house. I need a new house That's what I need.

Do you like this house? Do you like this house? Do you like this house? Tell me, please. Is there a kitchen?
Is there a kitchen?
Is there a big kitchen?
Tell me, please.

Is there a ... ?









Oh, how I like this house.
Oh, how I like this house.
Oh, how I like this house.
This house is surely right for me.

2. Describe the house in the picture of exercise 1.



## **Project**



- 1. Work in groups. Make an origami house.
  - 1. Say:
    - how many rooms there are in your house;
    - what these rooms are;
    - · what we can see in each room.
- 2. Display your origami house in the classroom.



















train

 $(\mathbf{1})$ 

win

prize

gym

competition



You know, I'm training for the competition.

Andy! Stop, please!
Why are you running so quickly?

Do you want to win the first prize?







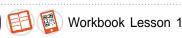
Wonderful! Let's meet tomorrow at 7 o'clock in the morning.

## 3. Choose the correct answer.

- 1. Andy is running / jumping.
- 2. The kids are sleeping / talking.
- 3. Andy wants to win the first prize / present.
- 4. Andy usually trains in the morning / afternoon.

## 4. Talk with a friend.

- 1. Do you do exercises every morning?
- 2. Do you train in the school gym?



## Sports and Health

## 1. Listen and repeat.











football

volleyball

basketball

table tennis

badminton

## 2. Grammar Focus.

I am / I'm skating.
He is / He's skating.
She is / She's skating.
It is / It's skating.
We are / We're skating.
You are / You're skating.
They are / They're skating.

l'm not skiing. He/she/it isn't skiing.

We/you/they aren't skiing.

Present Continuous

Am I skating?
Is he/she/it skiing?

**Are** we/you/they skating or skiing?

## 3. Listen and answer the questions.

- 1. Who is skipping?
- 2. Who is playing table tennis?
- 3. Who is running with a ball?
- 4. Who is throwing a ball into the basket?

## 4. Look, say and write.

1. The boys aren't playing basketball. They're playing football.



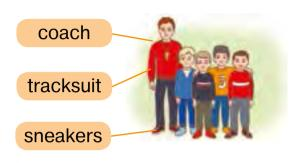








## 1. Listen and repeat.





## **2.** Ask questions. Write.

- 1. *Is he wearing a nice tracksuit?* Yes, he is wearing a nice tracksuit.
- 2. Yes. He is wearing sneakers.
- 3. No. She isn't talking to her coach.
- 4. Yes. He is scoring a goal.
- 5. No. They aren't kicking a ball.
- 6. Yes. They are clapping their hands.

## 3. Read, look and say.

jeans ✓ tracksuit ×

Bob is wearing jeans. He isn't wearing

a tracksuit.

football badminton

The girl is playing

She \_\_\_\_\_.



bicycles horses

The men are riding

The men aren't

in the gym in the park

The boy \_\_\_\_.
He \_\_\_.







## 4. Make and write true sentences.

- 1. I / wear / pink socks / now
- 2. I / use / a blue pen / now
- 3. I / wear / glasses / now
- 4. I / sit / by the door / now
- 5. I / play / volleyball / now

## 1. Read and compare.

every day	now
She plays volleyball every day.	She is playing volleyball now.
Do they run quickly?	Are they running quickly?
He doesn't wear T-shirts.	He isn't wearing a T-shirt now.



## 2. Look, say and write.









now

every Saturday

at the moment

often

#### 3. Choose the correct answer.

- 1. Nazar *runs / is running* every morning. He *plays / is playing* with his dog now.
- 2. Pete *plays / is playing* tennis every Saturday. Now he *plays / is playing* football.
- 3. Mary and Ann *play / are playing* basketball every Sunday. They *play / are playing* tennis now.
- 4. Candy *skates / is skating* every winter. She *skis / is skiing* now.

## 4. Work in pairs. Find five differences.





In picture A the girl is skipping. In picture B the boy is skipping.



1. Listen and repeat. Change the highlighted word and

talk with a friend.

Come on, kids! Stand in line! Move up quickly.

It's Sports Day time! Stretch high, stretch wide.

Bend left, bend right.

It's time to run.

It's time to have fun.

On your marks! Get! Set! Go!



## 2. Grammar Focus.

Adverbs

nice — nicely angry — angrily quick — quickly easy - easily

## 3. Read and match.









- 1. They are running quickly.
- 2. They are shouting angrily.
- 3. They are playing badly.
- 4. They are smiling happily.

## 4. Work in groups. Match and say.

Are you walking slowly? — Yes, I am.



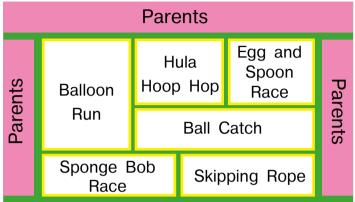
## Sports and Health



## 1. Listen and read.

## **Sports Day at Fielding Primary School**

9:10	Balloon Run
9:30	Ball Catch
10:00	Hula Hoop Hop
10:30	Break
11:00	Egg and Spoon Race
11:20	Skipping Rope
11:40	SpongeBob Race
12:00	Lunch



#### 2. Read and match.














- 1. We are skipping five times.
- 2. We are hopping from one hoop to another.
- 3. Look, we are running with buckets of water.
- 4. Look, we are running with balloons.
- 5. We are carrying an egg in a spoon.
- 6. We are kicking the ball as long as we can.

## B

## 3. Read and name the winners. Write.

Welcome the winners of Hula Hoop Hop!

Zoriana is getting the first prize! Amala is getting the second prize! Vlad is getting the third prize! Good for you!




4. Speak about the Sports Day in your school.

1. Listen and repeat.







sneeze

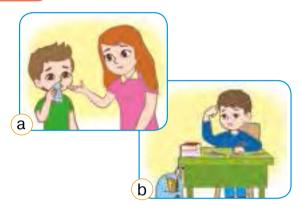


temperature



runny nose

2. Listen and read. Choose the correct picture.



toothache

- Mum, can I stay at home today? I'm coughing and sneezing and I've got a runny nose.
- Hmm. Your head is hot. I think you've got a temperature. Please, ao to bed.
- 3. Look and say. Use the words from the box.

1





earache



headache

He's got \_\_\_\_\_. She's got \_\_\_\_\_.

stomachache

- 4. Work in pairs. Mime an illness. Guess what's wrong with your friend.
  - You've got a temperature.
  - No, I haven't.
  - You've got a headache.
  - That's right.

## Listening


## 1. Listen and match.




# 2. Tick (✓) the things you do every day. Speak about your healthy habits.

wash hands	play football	
take a bath	brush hair	
wear clean clothes	eat healthy food	
wash carpets	play outside	
brush teeth	watch TV	
read a book	listen to music	

## 3. Read and match.









45

- 1. Cover coughs and sneezes.
- 2. Eat healthy food.

- 3. Wash your hands regularly.
- 4. Don't share personal things.
- 4. Ask your parents about their healthy habits. Use the table of exercise 2. Get ready to tell your classmates about your family's healthy habits.

## Reading



## 1 Listen and repeat.







cricket



bat



team

## 2. Listen and read. Choose the correct picture.









- 1. My name's Alice. I live in the USA. Baseball is our favourite sport. It's a bat and ball sport. A match is between two teams. There are nine players in each team. Baseball games are great!
- 2. I'm Mike. I'm from the UK and I like cricket. Cricket is a very popular sport in the UK. There are eleven plavers in a team. Two teams play in a match. People play cricket with a ball and a bat. Cricket is my favourite sport!

## 3. Read and complete the sentences.

- 1. People in the USA play
- 2. There are players in a baseball team.
- 3. They play baseball with a \_\_\_\_\_ and a \_\_\_\_\_.
- 4. Cricket is a popular sport in . .
- 5. There are \_\_\_\_\_ players in a cricket team.
- 6. Two play in a match.

## 4. Answer the questions.

- 1. What is your favourite sport?
- 2. What games do you like to play?

## Writing

## Write about your favourite sport.

My favourite sport is	.0
It's great!	ST 100 24
You need	<b>\</b>
There are teams	5
and there are play	ers in each team.
The players move very quickly.	
I like because it's	
It's a good exercise and it's lots	of fun.

## **Speaking**

Say what you usually do in the morning and in the evening to be healthy and strong.

	learning and strong.			432
	Morning (		Evening	
1		LT		
	make bed	0.0	ride a bike	
3				
	take a shower		eat dinner	
8286				
	get dressed		take a bath	
	<b>J</b> • • • • • • • • • • • • • • • • • • •	1 1		
200	eat breakfast		brush teeth	
	cat bicariast		brusii teetii	
200				
	brush teeth		read a book	
WOUNDED-				
	brush hair	Galling	go to bed	

Find and circle the words in the word search. Label the pictures.



## Sports and Health

## Let's Sing!



## Listen and sing.

Let's move! We're big and small. Let's move! We're short and tall. Let's move! We're fast and slow. Let's move! Let's move! Let's move!

There's a sport for every sort. What do we like? What do we like? We like baseball, football and swimming, We like going for a hike.

We don't want to compete And always be number one. We want to stay healthy and fit, And have a lot of fun.






## **Project**



## 1. Make a sports poster.

- 1. Choose a sport.
- Draw and write about the sport.
- 3. Make a sports poster.
- 2. Present your poster





My favourite sport

is basketball. There are two

teams. There are five players in

a team. There is a coach.

The players throw a ball

into the basket.



1. Listen and repeat.

hearts and stars



balls and garlands



#### 2. Listen and read.



- What are you doing, Amala?
- I'm making a postcard for my friend.
- Oh, really? How are you making it?
- Look, I'm drawing a Christmas Tree with crayons, cutting it and sticking it to the postcard.

## 3. Look and read.

Dear Emily, Merry Christmas! May all your dreams come true at Christmas! Amala

Dear Vlad. Happy New Year and Merry Christmas! Amala

Dear Kelly, Have a good time at Christmas! Amala

Dear Lucas, I wish you a Merry Christmas! Amala

## 4. Complete the sentences. Talk with a friend.

- 1. There is ... on the card to Vlad.
- 2. There is ... on the card to Lucas.
- 3. There are ... on the card to Emily.
- 4. There are ... on the card to Kelly.

Christmas stocking balls and garlands Santa Claus hearts and stars





## New Year and Christmas

## Listening

1. Listen and repeat.









busy

handmade

send

remember



1. Emily usually puts ... on the fireplace before Christmas.













2. Vlad always decorates his Christmas tree with ... .





B





3. Polina likes to have ... in her room on Christmas Day.













4. Lucas often decorates his room with pictures of ... .





B



C



3. Work in groups. Prepare greeting cards from different places.

## New Year and Christmas

Lesson 3

Reading

Greenland



## 1. Listen and read. Choose the title.

- a) Santa and His Reindeer
- b) My Christmas Presents
- c) Where Does Santa Live?

People in many countries believe that Santa Claus lives in Lapland, Finland. It is a magical land full of elves, reindeer and presents. Lapland is a good home for Santa Claus because it's cold, and full of snow all year round.

People from Norway say that Santa Claus really lives in Drobak, a town in Norway. Each year hundreds of tourists visit the Christmas House and Santa's Post Office. In November and December, the walls are full of letters and cards from children.

The people from Denmark say that Santa has a home in Greenland, and each year the children write letters to send to his secret address.

## 2. Read and choose the correct answer.

Denmark


- 1. Finland / Lapland is the land of reindeer.
- 2. Santa's Post Office is full of *letters / kids*.
- 3. People say that Santa lives / plays in Greenland.

## 3. Where is it? Read and put a tick ( $\checkmark$ ).

	Lapland, Finland	Drobak, Norway	Greenland
Santa has a secret address in this			
country.			
This is a magical land full of elves.			
There is Santa's Post Office in this			
place.			
The walls are full of letters and			
cards from children.			

## **Writing**

1. Read Artem's letter to Santa.



My name's Artem. I'm ten years old and I live in Which was to the contract of the contract of

Christmas. Please, bring me a new iPad.

Thank you very much! Love.

// Artem

P.S. I'll leave some milk and biscuits for you.





## **Speaking**

#### Work in pairs. Ask and answer.

- 1. Do you decorate your house at Christmas?
- 2. What are your favourite decorations?
- 3. Do you send letters to your friends and relatives?
- 4. What places do you usually send your greetings to?
- 5. Do you get many postcards and letters at New Year / Christmas?
  - 6. Who usually greets you?

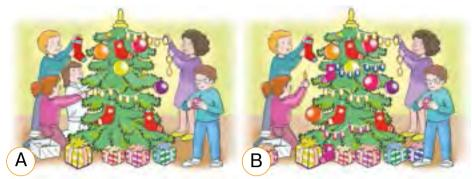


\*

 $\star$ 

## Let's Play

1. Look and spot the differences.



	Picture A	Picture B
1. How many balls?		
2. How many garlands?		
3. How many stockings?		
4. How many girls?		
5. How many boys?		
6. How many presents?		

2. Look and say.

In picture A the girl is ... . In picture B the boy is ... .

3. Which picture is it?

In this picture there are ... .

#### **Project**

- 1. Work in groups. Make a Christmas card.
  - 1. Draw. 4. Decorate.
  - 2. Cut out. 5. Write.
  - 3. Glue.
  - 2. Present your cards to other groups.











## Lesson 6 Let's Sing!

## New Year and Christmas



Listen and sing.

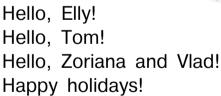
## **Happy Holidays!**

Hello, reindeer! Hello, Snowman! Hello, Santa! Happy holidays!





\* One, two, three, Four, five, six, Seven, eight, nine, ten! Merry Christmas, everyone! Let's sing it once again.



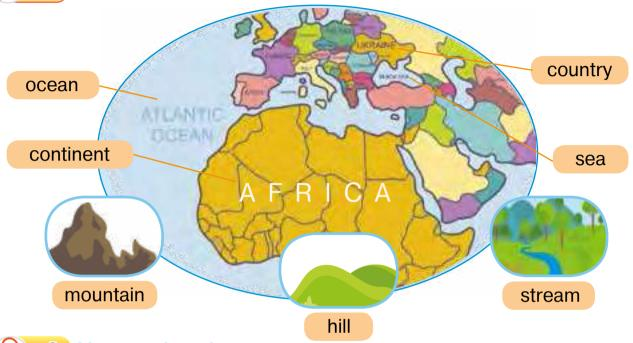





Eighteen, seventeen, sixteen, Fifteen, fourteen, thirteen, Twelve, eleven, ten!

Merry Christmas, everyone! Let's sing it once again.





## 2. Listen and read.



Look at the map, kids. This is our planet Earth. There are six continents. There are many countries. Above seven billion people live on the Earth. There are oceans and seas, mountains and hills, rivers and lakes.

The world is so big that when it is morning in one country, it is evening in another. Our country is in Europe. It is the most beautiful in the world.

## 3. Complete the sentences.

- 1. That's not a river. It's a \_\_\_\_\_.
- 2. That's not a mountain. It's a \_\_\_\_\_
- 3. That's not a sea. It's an \_\_\_\_\_.





## Our Wonderful World

## 1. Listen, say and point.









wide

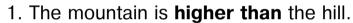
deep

high

low

#### 2. Grammar Focus.

	Comparatives
long — long <b>er</b>	high — high <b>er</b>
large — larg <b>er</b>	wide — wider
big — bigg <b>er</b>	hot — hotter
dry — dri <b>er</b>	windy — windi <b>er</b>



- 2. The ocean is bigger than the lake.
- 3. The river is **longer than** the stream.



## 3. Listen and repeat. Complete the sentences.

## Rivers

Dnieper 2,201 m

Dniester 1,362 m

#### Mountains

Hoverla 2,061 m

Chorna 2,022 m



- 1. The Dnieper River is \_\_\_\_\_ (long) than the Dniester River.
- 2. Hoverla is \_\_\_\_ (high) than Chorna.

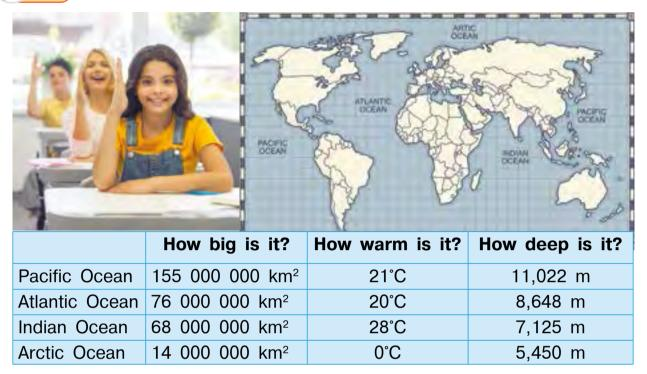
## 4. Look and say.

- 1. The snake is <u>longer</u> (long) than the lizard.
- 2. The lizard is \_\_\_\_\_ (short) than the snake.
- 3. The cat is \_\_\_\_\_ (big) than the mouse.
- 4. The mouse is \_\_\_\_\_ (small) than the cat.



# White 6

## 1. Listen, look and compare.



#### 2. Look and say. Write sentences.

- 1. The Pacific Ocean / big / the Atlantic Ocean The Pacific Ocean is bigger than the Atlantic Ocean.
- 2. The Indian Ocean / small / the Pacific Ocean
- 3. The Pacific Ocean / warm / the Atlantic Ocean
- 4. The Arctic Ocean / cold / the Pacific Ocean
- 5. The Indian Ocean / deep / the Arctic Ocean

#### 3. Guess the riddles.

Which ocean is it?

- 1. It is smaller than the Atlantic Ocean, but it is colder. It's a(n) Ocean.
- 2. It is bigger and warmer than the Atlantic Ocean. It's a(n)
- 3. It's deeper and colder than the Indian Ocean. It's
- 4. Talk with a friend. Make your own riddles.

#### 1. Grammar Focus.

Granina Focus.			Superlatives			
	long	long <b>er</b>	the longest	high	high <b>er</b>	the highest
	large	larg <b>er</b>	the largest	wide	wid <b>er</b>	the widest
	big	bigg <b>er</b>	the biggest	deep	deep <b>er</b>	the deepest
	dry	dri <b>er</b>	the driest	windy	windi <b>er</b>	the windiest

## 2. Mark the sentences true (T) or false (F).

- 1. The monkey is the smallest animal.....
- 2. The tiger is the biggest animal.....
- 3. The mouse is the fastest animal. ......
- 4. The tiger is faster than the monkey. ......
- 5. The mouse is bigger than the monkey......



## 3. Listen and repeat. Read.

#### The World Book of Records

Mountains	Waterfalls	Rivers
Mount Everest	Khone Falls	The River Nile
8,848 metres	10.7 km	6,695 kilometres
high	wide	long
Nepal	Laos	Central Africa



## 4. Listen and read.

- 1. Everest is the highest mountain in the world. It's in Nepal.
- 2. The longest river is in Central Africa. It's the Nile River.
- 3. Khone Falls are the widest waterfalls in the world. They're in Laos.

## 5. Ask and answer.

- 1. What's the longest river in the world? It's the Nile. Where is it? In Central Africa.
- 2. What's the highest mountain in the world? Where is it?
- 3. What are the widest waterfalls in the world? Where are they?


1. Listen and repeat. Read.

keep clean



save the planet

Our planet Earth is amazing! Seas and oceans, forests



pick up litter

recycle

and mountains are home to around 8.7 million species of plants and animals. People pollute water and kill animals. Help keep the planet clean and healthy. Pick up litter. Recycle water bottles, paper and glass. Save the planet! Make our world a happy home! Become a planet Hero!

2. Listen and read. Match.



1 water the plants



3 make a bird house

2 plant a tree

3. Listen, read and complete.

garden tree school watering bird house flowers



- 1. The children are in the garden.
- 2. The boys are planting a \_\_\_\_\_
- 3. Mia and Candy are the plants.
- 4. Helen, Annie and Mary are planting the with Miss Mellory.
- 5. Tim and Mike are making a . .
- 6. They are cleaning the school \_\_\_\_\_

## Our Wonderful World

## Listening



## 1. Listen and repeat.









jungle

orangutan

coconut



#### 2. Listen and choose the correct answer.

- 1. The jungle is a thick ....
  - A forest
  - B tree
  - C flower
- 2. What season is in the jungle?
  - A autumn
  - B summer
  - C spring
- 3. This is a school for ....
  - A teachers
  - **B** rangers
  - C orangutans
- 4. The animals are ... now.
  - A running
  - B sleeping
  - C climbing

- Orangutan Jungle School n Borneo
  - 5. They are eating ....
    - A bananas
    - **B** apples
    - C coconuts
- 6. Who is giving them food?
  - A The kids
  - B The vets
  - C The rangers



## 3. Listen again and give the correct answers. Write.



Name of the park	
Place	
Weather	
Season	
The number of animals	
Activities	
Food	

## Reading



## 1. Listen and repeat.









travel

sail

climb

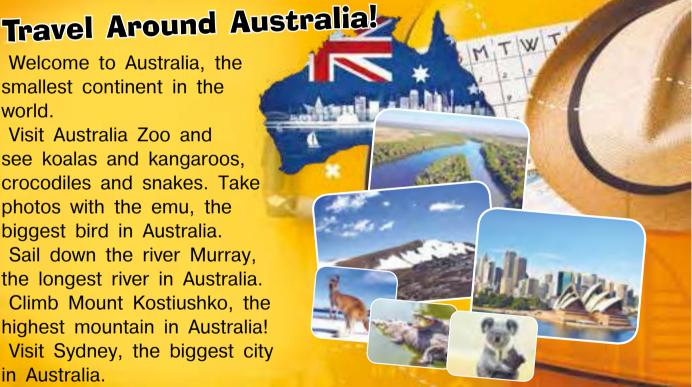
island



## 2. Listen and read.

Welcome to Australia, the smallest continent in the world.

Visit Australia Zoo and see koalas and kangaroos. crocodiles and snakes. Take photos with the emu, the biggest bird in Australia. Sail down the river Murray, the longest river in Australia. Climb Mount Kostiushko, the highest mountain in Australia!



## 3. Choose the correct word.

- 1. We are climbing / sailing down the river.
- 2. They are visiting / travelling the city.
- 3. He is taking photos / climbing the hill.
- 4. She is sailing / travelling across the country.

in Australia.

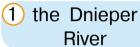
# Lesson 8 Writing

## Our Wonderful World

J

1. Look and match.







2 the Snake Island



3 Hoverla



4 the Carpathian Mountains



2. Read and fill in. Use the words and word combinations from exercise 1. Write.

	Welcome to of the biggest	, one countries in Europe.
Thaves (V)	Travel across, the biggest mountains in Ukraine.	
TRAVEL Around		nest mountain in the n Carpathians!
<b>Ukrain</b> €	Sail down river in Uk	raine.
BOOK NOW!	Take ph nature.	otos of the beautiful
0000	W. All Co.	sit, e largest in Ukraine.



#### **Speaking**

## Ask and answer. Work in small groups.

What's the biggest city in Ukraine?

What's the longest river in Ukraine?

What's the highest mountain in Ukraine?

What's the largest island in Ukraine?

What are the highest mountains in Ukraine?

## **Let's Play**

## Play a guessing game.

The fastest animal	a monkey			a ch	eetah	a leopard
The biggest fruit	a watermelon			grape	es 🎳	a lemon
The tallest animal	a tiger			an e	ephant 🎢	a giraffe
The slowest animal	a mouse			a cat		a tortoise
The smallest country	The USA			France		Italy
The fastest transport	a plane			a tra	in 4	a bike
The biggest ocean	Indian	Atlantic	Pa	acific	North America	Eurasia
The smallest continent	Africa	Australia	Α	sia	South America	Africa  Australia
The deepest lake	Lał	ke Svitiaz 60 m		L	ake Yalpuh 6 m	Lake Synevyr 8 m

#### Make a riddle. Guess.

- 1. This animal is faster than a monkey, but slower than a cheetah. — It's a leopard! — Well done.
- 2. This fruit is bigger than grapes, but smaller than a water melon. — It's a \_\_\_\_\_.
- 3. What's the smallest continent? Australia! Super!

## Let's Sing!



## Listen and sing.

This is our world. This is our Earth. This is the planet We live on.

This is our world. This is our home. This is the country We come from.

## Our Wonderful World



This is our world. This is our home. This is the country We come from.

2. Show on the map the place where you live.



## **Project**



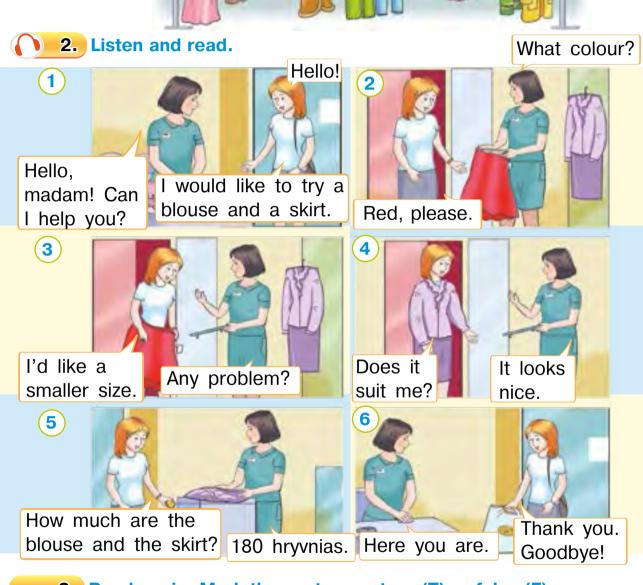
## 1. Work in groups. Make an animal fact file.

- 1. Choose an animal you like.
- 2. Search for interesting facts about the animal:
  - continent:
  - country;
  - food.
- 3. Make a poster.
- 2. Present your fact file to other groups.





1. Look and name the clothes in the shop. How many can you name?





## Shops and Shopping

1. Listen and repea			1.	Listen	and	repea
---------------------	--	--	----	--------	-----	-------













bookshop

grocery

mall

market pet shop pharmacy

## 2. Complete the sentences with the names of the shops.

1. — I	want	a	toy	plane.
--------	------	---	-----	--------

- Let's go to the
- 2. I want a bottle of orange juice.
  - Let's go to the
- 3. I want some oranges and carrots.
  - Let's go to the ...
- 4. I want a book.
  - Let's go to the ...
- 5. I want some bread.

# Let's go to the ...

## 3. Tick (√) the correct box. Talk with a friend.

Where can we buy a guinea pig? — In the pet shop.

	market	pharmacy	grocery	pet shop
guinea pig				✓
boots				
shampoo				
bread				
presents				

## 4. Work in pairs. Arrange in order. Act out.

٦.
-

- Thanks. How much is it?
- Can I help you?
- Good afternoon.
- I'm looking for ... . Have you got this ... in blue?
- Yes. Here it is.
- It's ... .





## 1. Listen and repeat.









customer

shop assistant pack

trolley

shopping bag

## 2. Read and find the picture.









My name's Danylo. I live in Ohienko Street. Bulka is the most famous supermarket (1) in my street. I do shopping in Bulka every day. Mrs Ferents is a shop assistant (2) there. The woman always packs (3) the things I buy. She says I'm her most favourite customer (4).

## 3. Grammar Focus.

famous — **more** famous the most famous favourite — **more** favourite the most favourite

Comparatives and superlatives

good — **better** — **the best** bad — worse — the worst

## 4. Complete the questions. Answer and write.


- 1. Are your shoes \_\_\_\_\_ (clean) than my shoes?
- 2. Are you (old) than me?
- 3. Are boys \_\_\_\_\_ (good) at sports than girls?
- 4. Are red dresses \_\_\_\_\_ (beautiful) than blue dresses?
- 5. Is this shopping bag (expensive) than that?

## 5. What are you wearing today? Talk with a friend.

- 1. blouse / beautiful I'm wearing the most beautiful blouse today.
- 2. skirt / long 3. coat / warm 4. dress / colourful

## **Shops and Shopping**













2 a packet of biscuits

5 a bottle of lemonade

1 a bag of rice

(3) a box of chocolates

4) a carton of juice

## 2. Grammar Focus.

Some and any

There **is some** bread at home. There are **some** apples on the table. There **isn't any** bread at home. There **aren't any** apples on the table. **Is** there **any** bread at home? Are there **any** apples on the table?

#### 3. Choose the correct word.

- 1. I've got some / any sandwiches in my lunchbox.
- 2. There aren't some / any chocolates in the bag.
- 3. There is some / any milk in the carton.
- 4. Would you like some / any pizza?
- 5. Is there some / any cheese?

## 4. Complete the dialogues with some or any. Act out.



1.	<ul> <li>Mary, what would you like for</li> </ul>
	breakfast?
	— porridge with milk.
	— I am sorry. There isn't milk
	today.
	— Then, let's have a toast,
	jam and a cup of tea.
2.	— Is there coffee?
	— No, there isn't coffee. There
	is tea.

— Then give me tea, please.

69













banknote

coin dollar

hryvnia

## 2. Choose the correct word.

- 1. How many *dollars / pounds* do you pay for a packet of biscuits in London?
- 2. People use pounds / euros in Poland.
- 3. They pay 20 dollars / hryvnias for a sandwich in Kyiv.
- 4. Larry's uncle has ten dollars / pounds from the USA.

## **3.** Make questions and give answers. Write 6 sentences.

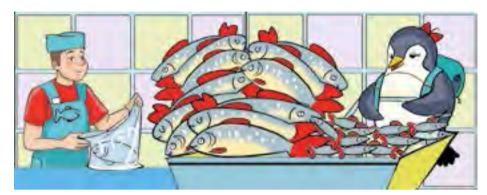
		Helen	Brian	Monika	Dave and Clyde	Cindy and Frank
1	pet shop / cat's food, 8 hryvnias	✓				✓
2	supermarket / rice, 10 dollars		✓	<b>✓</b>		
3	bookshop / 5 picture books, 43 pounds	✓			✓	
4	pharmacy / shampoo, 5 euros		✓		✓	
5	mall / a new jacket, 240 hryvnias			<b>✓</b>		✓

- Does Helen often go to a pet shop?
- Yes, she does.
- Does she buy any cat's food?
- Yes, she buys some every Saturday.
- How much is it?
- 8 hryvnias.

## Listening



## 1. Listen and name the things in the picture.



- 2. Choose the correct answer.
  - 1. Minty lives with a family in Finland / in England.
  - 2. Minty goes shopping every day / every Monday.
  - 3. Minty looks for the fish / backpacks in the market.
  - 4. Minty eats one / twelve small fish.
  - 5. Minty buys small fish for an old woman / her family.
- 3. Look, choose and complete the sentences.

Minty likes	<u> </u>
She takes	
She buys	
Minty's family	

fish meat backpack thanks bag claps fish box

4. Work in groups. Play a game "What's in Your Trolley?".



# Shops and Shopping Reading

#### 1. Listen and read.

Hi, I'm Katia. Here I am at the supermarket with my mum Ivanna. Mum loves supermarkets and I like them, too.

There are many different things there. I like grapes and

orange juice. Mum likes apples and coke. For breakfast we like milk because it's very important for our bones! And you, do you like milk?

I like yoghurts. Mum also likes vegetables: cabbages and carrots. I don't like onions and mum doesn't like onions, either.

Do you like fish? I prefer fish to meat.

By the way, do you like shopping? What do you like doing?



## 2. Choose the correct answer.

- 1. Where is Katia?
  - A At home.
  - B In the street.
  - C In the shop.
- 2. What does Katia like?
  - A Carrots and onions.
  - B Orange juice and yoghurt.
  - C Grapes and meat.

- 3. What does Ivanna like?
  - A Yoghurt, apples and coke.
  - B Apples and coke.
  - C Coke, apples and onions.
- 4. Why do they drink milk?
  - A It's important for bones.
  - B It's tasty.
  - C It's not expensive.
- 3. Ask your parents and teachers. Then report.
  - 1. Do you like shopping?
  - 2. Where do you like to shop?
  - 3. What things do you like to buy?
- My parents like shopping. They like...My English teacher...



# Writing

Mrs Wilkins is in her kitchen. She's making a shopping list. Complete the text.

I've got some
I've got some There
are twenty, two kilos of
but there isn't any tea. There's a lot of
but there isn't any There isn't any coffee
and I haven't got any but there's a lot of
and elso need some
, some, a birthday
and some for Candy's birthday.
Speaking
Complete the dialogue. Practise with a friend.
<ul> <li>Can I you?</li> <li>Show me the, please.</li> <li>Here</li> <li>I like the How much?</li> <li>hryvnias.</li> <li>Thank you. Bye.</li> </ul>

# Shops and Shopping Let's Play

Roll a dice. Move and name the food you buy. Say how much it costs.

	<u> </u>		•	
Lost your list. Miss a turn	75 % cookier 45 %	Met your friend. Miss a turn		FINISH
75 %	_67'S GO	28 2	<b>(5)</b>	25 8
1608	LET'S GO SHOPPING!	8 5	•	12 2
ice cream mini	SALE	558	CONN	Dropped your list. Miss a turn
118	SUPERMARKET	28 2	THIN	26 <sup>2</sup>
172		sugar 86		20 %
START		Forgot your purse. Play again	358	222

#### Lesson 10

# Shops and Shopping

#### Let's Sing!



#### 11. Listen and sing.

There are many shops in every town. You can come and look around. Let's go shopping in a mall. Come and buy whatever you want.



T-shirts, blouses and hats, Robots, blenders and pet cats. Shopping, shopping in a mall. These are the things I really want.





#### **Project**



#### 1. Make a shopping list.

- 1. Write a list of things you want to buy.
- 2. Draw.
- 3. Colour.
- 4. Cut out and glue.
- 2. Present your shopping list to your classmates.







Free Time Lesson 1

# 1. Listen and repeat.








lemur

feeding time

#### 2. Listen and read.



weekend

That's a nice photo. We were in the lemur house.

Were you at home at the weekend?

3

Were you with your parents? No, I was with my aunt and uncle.

Yes, they were.

Were they funny?

4 Were you near the crocodiles?

Yes, we were.



Were they hungry?

Yes, it was feeding time.

Was it cold in the lemur house?

3. Ask and answer.

- 1. Where were you last weekend?
- 2. Were you there with your friends?

No, it was

warm and

sunny.


- 3. Was the place interesting?
- 4. Was the day warm?





Lesson 2 Free Time

# 1. Listen and repeat.









street

parade

concert

fireworks

#### 2. Listen and read.



festival

I live in Lviv, in Ukraine. Last month there was a festival in my city. There were many people in the streets. There was a parade and there was traditional Ukrainian music. There was a lot of food, but there wasn't any pizza or chips. There were only Ukrainian dishes. In the evening there was a concert and there were the fireworks, too!

The holiday was great! Why don't you come and stay with us next year?

#### 3. Grammar Focus.

Grammar Focus.	There was. There were
There was a parade.	There were many people in
	the streets.
There wasn't any pizza.	There weren't any chips.
Was there a concert in the evening?	Were there fireworks in the
— No, there wasn't.	evening? — Yes, there were.

#### 4. Choose the correct word.

- 1. There was / were lights in the streets.
- 2. There was / were a café in the city.
- 3. There was / were music in the café.
- 4. There was / were ice cream on the tables.
- 5. There was / were kids at the tables.
- 5. Ask your relatives about the festival in the place where you live. Then tell your classmates about it.

#### Free Time

Lesson 3

1. Listen and repeat.









the Natural History Museum

model of a dinosaur

guide

centre

escalator



2. Listen and read. Choose the title.

- a) My Favourite Museum
- b) A School Trip
- c) A Visit to the Museum

Last Tuesday our class didn't study at school. We visited the Natural History Museum. We didn't take a bus. We walked to the museum through the park. We listened to the guide. In the Blue Zone the guide talked about the dinosaurs. We stopped near the T-Rex model. It was very big! In the Red Zone we travelled to the centre of the Earth on the escalator. It was great! We liked the museum very much.

3. Grammar Focus.

Past Simple. Regular verbs

+ We **visited** a museum.

We didn't study at school.

? **Did** you **walk** to the museum? — Yes, we did.

look — looked

like — lik**ed** study — studied

**Did** you **travel** alone? — No, we **didn't**.

4. Read the text of exercise 2 again. Name the verbs in the Past Simple.



5. Correct the sentences. Write.

- 1. They studied at school last Tuesday. No, they didn't study at school. They visited a museum.
- 2. They visited a zoo.
- 3. They walked along the river.
- 4. They listened to the teacher.

Free Time Lesson 4



1. Listen and repeat.

# Visit the Indoor Play Centre!



# 2. Listen and read.



Yesterday Zoriana, Oliver and Ellie went to the Kid's Space. They played in the ball pools, drove mini go-carts, zoomed down the slides. They had lunch in the Magic Space café.

They didn't play in the Jump House.

Did they walk through the labyrinth? — No, they didn't.

Did they have fun? — Yes, they did.

**Grammar Focus.** 

Past Simple. Irregular verbs drive — drove have — had go — went

4. Talk with a friend.

What indoor centres did you visit? What did you do there?


#### Free Time

# Lesson 5

1. Listen and repeat.







outside party

inside party

#### 2. Listen and read. Match.

It was Mike's birthday last Monday. Mike was ten. His family wanted to organize an outside party for him, but the day was cloudy. Mike couldn't have an outside party on Monday. On Tuesday the weather was cold. There was no party on Wednesday, because it was rainy. What was the weather like on Thursday? — It was windy. Mike watched TV. Oh, no! The weather was cloudy and rainy at the weekend again. So, Mike invited his friends for the inside party on Saturday.







Friday



Monday

Wednesday

Thursday

Saturday



3. Listen and repeat.

Tuesday

sing — sang get - got

wear - wore eat — ate

give - gave drink — drank

#### 4. Look and say what the kids did at Mike's party. Match.











Sunday

1) give presents

sing a birthday song lemonade

3)drink

4 get party prizes

wear party hats



Lesson 6

Free Time

Listening

1. Listen and repeat.









eat noodles

make a wish pull on the ears

blow out the candle

2. Listen and repeat. Look and read.

make — made) (find — found

blow — blew

I made a wish and blew out the candles on my birthday cake.

**Did** you **find** a coin in the cake? — Yes, I did. I was happy.



3. Listen and tick  $(\checkmark)$  the answer.

What country is the tradition from?	Ukraine	India	China	England	Argentina
pull on the ears					
give out chocolates					
blow out the candles					
bake a cake with coins					
eat noodles					
wear colourful clothes					
to school					

- 4. What do they do at their birthdays? Correct the sentences.
  - 1. People from China eat rice.
  - 2. Kids from India wear colourful clothes to school.
  - 3. In England mothers bake a pie.
  - 4. Ukrainian kids make their birthday cakes.
- 5. Talk with a friend.

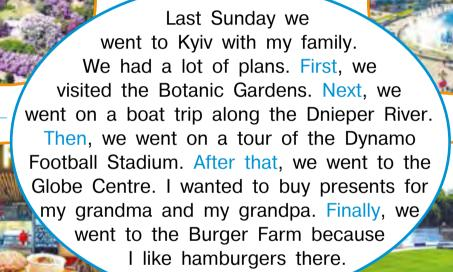
Say what you usually do at the birthday party.

Lesson 7

1. Read and label the pictures.

A Trip to Kyiv

by Artem Kovalenko



2. Read again. Match the questions and the answers.

1	Where did they go?	Α	Had dinner.
2	When did they go on a trip?	В	To buy presents.
3	How many places did they visit?	С	To Kyiv.
4	Why did they go to the Globe Centre?	D	A lot.
5	What did they do in the Burger Farm?	Е	Last Sunday.

3. Work in pairs. Ask and answer.

Where did they go? - To Kyiv.

Free Time

#### Writing

#### Read Artem's letter in lesson 7 again. Write about your trip.



lot of plans. First, we visited . Next, we went	
Tot of plane. Thou, we violed Itoki, we work	
a boat trip along the Then, we went on a tour of t	he
After that, we went to the I wanted to b	uy
presents for my and my Finally, we went	to
because I like there.	

#### **Speaking**


Speak about a trip with your family. Ask and answer the questions. Work in pairs.



When did you go on a trip? Where were you? What places did you visit? What could you do there? What did your family do?

# Free Time Let's Play

#### Play a guessing game.



#### 1. Guess who it is.

- He went there on Thursday.He played there.
- Is it Pete?
- No, it isn't.
- Is it Dmytro?
- Yes, it is. Well done!

#### 2. Ask and answer.

Where did Annie go?
When did she go there?
What did she do there?

#### 3. Guess what place it is.

- Sam went there on Saturday. He ate hamburgers there.
- Is it Burger Farm? Right.

#### Lesson 10

#### otic Singl





#### **11.** Listen and sing.

On a sunny day I'm happy.
On a sunny day I smile.
I always play outside,
And look for butterflies.

On a rainy day I'm happy.
On a rainy day I smile.
I have an indoor party,
And play the game of "Crocodile".

On a windy day I'm happy. On a windy day I smile. I'm outside and my kite Flies high in the sky.

On a snowy day I'm happy.
On a snowy day I smile.
Snowflakes fall on my window,
Fall and fall in a pile.



Free Time









2. Say what you do in different weather.



#### **Project**



- 1. Work in groups. Make birthday invitation cards and party hats.
  - 1. Write.
  - 2. Draw.
  - 3. Colour.
  - 4. Cut out and glue.
- 2. Present your invitations and party hats to other groups.



#### 1. Listen and repeat.

I'm bored.

Let's paint a picture.

OK. Let's watch a cartoon.

I like cartoons.



Me too.

No, thanks, I don't like painting.

Good idea.

Me too!

#### 2. Talk with a friend.

Let's play a computer game.

Let's go to the park.

Let's play a board game.

Let's watch a cartoon.

Let's read a book.

Good idea.

💌 — No, thanks. It's cold.


×


**\*** 

### 3. Read and find the correct picture.

What book is it from?







- 1. The boy's name is Harry. He likes magic. His friends always help him.
- 2. Ariel lives in the sea. Her father is King Triton. Arial doesn't like the sea life.
- 3. A young boy lives with the family of wolves in the jungle. He is strong and brave.
- 4. Name two books you would like to read.





#### 1. Listen and read.

The Good Dinosaur

Arlo is a good dinosaur. He is kind. Arlo meets a friend and gives him a name Spot.

They help each other. In this story the dinosaurs never die out<sup>1</sup>.



are brave and clever. They are the Space Police<sup>3</sup>. They have a magical lantern and a ring<sup>4</sup>. They fight Red Lanterns.



3 Batman

Batman is a superhero. Batman lives in the city of Gotham. He has got a car — "the Batmobile", a motorcycle — "the Bat-Pod" and a special belt<sup>5</sup>. He's quick.



Moana
Moana lives on the island in the Pacific Ocean. She saves the people of her island and

becomes the

chief6.

2.	Read	and	help	to c	hoose	the	cartoon	
----	------	-----	------	------	-------	-----	---------	--

Dan, 9 I like to watch cartoons about space heroes.

Alice, 10 My favourite cartoons are about kind animals.

Sally, 11 I live in a village in the mountains. I like to watch films about the life on the islands.

	3.	Read	and	guess	the	cartoon
--	----	------	-----	-------	-----	---------

My	fav	ourite	cai	toon	İS	abou	ut a	a s	upe	rhero	who	has	a
		belt.											
	. <b>–</b> .		_			-							

Last Friday my friend Pete and I watched a cartoon about two friends who lived on Earth many years ago.

On Sunday we watched cartoons in the cinema. I liked how the space policemen saved people.

#### 4. Talk with a friend about your favourite books and cartoons.

<sup>&</sup>lt;sup>1</sup> die out — вимирати

<sup>&</sup>lt;sup>2</sup> lantern — ліхтар

<sup>&</sup>lt;sup>3</sup> Space Police — Космічна поліція

<sup>&</sup>lt;sup>4</sup> ring — перстень

<sup>&</sup>lt;sup>5</sup> belt — пояс

<sup>&</sup>lt;sup>6</sup> chief — вождь



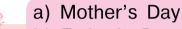
#### Listen and sing.

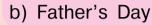
I love my mummy. Here's a kiss and a hug for you. I love my mummy. Thank you, mummy, for all you do. I love my mummy. Happy Mother's Day! Happy Mother's Day! Happy Mother's Day! I love you.



#### 2. Listen and read.

Yes, I do.







It was night before Mother's Day. When mum went to bed, we quickly ran to the kitchen. We helped our dad to bake an apple pie.

We made fancy cards and wrote "We love you!" on them.

In the morning we hurried to hug and kiss our mum. Dad brought mum a big cup of coffee. There was a beautiful bouquet of flowers in the vase.

Mummy was happy!



#### 3. Listen, look and read.

Dear Daddy,



I'm so glad you're my ... I like when you take me



and play with me. I love when you give



K and kisses. I like when you read me 🐋





you for all things you do for me every

day. You always make me feel so special!



you very, very much!



# **Happy Hours**



1. Listen and repeat.











Easter egg hunt

paint eggs

dye eggs

find — found

hide - hid



2. Listen and read.

Hey, Candy! Look what I got yesterday.



Wow! It's so interesting! Let's read this letter quickly!

Great! Let's look for Easter egg hunt clues.






1. Do you like Easter?

2. Do you play Easter egg hunt with your friends?





I hid the eggs around your house. Do you think you can find them? I'm sorry, the Easter Bunny Rules say that kids cannot watch me.

I hope you like your Easter basket. I filled it full of candies and little toys for you.

Please, have a wonderful Easter Sunday with your family.

Love,

The Easter Bunny



OK. I'm ready for On the marks! Here we go! our Easter fun.

#### Listening

1. Listen to the instructions and name the picture.

















**2.** Look at the picture and find the eggs. Make up sentences. Write.



in front of under next to inside behind

There's an egg \_\_\_\_\_ the \_\_\_\_

- 3. Look and say.
  - How many eggs did you find?
  - <u>Five</u>.
  - Where did you find them?
  - In my <u>bedroom</u>.

5/bedroom

3/kitchen

8/bathroom

4. Work in groups. Play a miming game.

Hop like a bunny.





Paint an egg.

Hide eggs.

Run like a chick.

#### Lesson 6

# **Happy Hours**

#### Reading

- 1. Listen
  - 1. Listen and repeat the words.

    Read the text and choose the best title.
- a) An Old Tradition
- b) An Easter Basket
- c) Colours for Eggs









Easter eggs

Easter bread

Easter basket People decorated eggs in Ukraine long onion peels

ago. At Easter they did it in a special way.

They called these eggs pysanky.

Now the Ukrainians make pysanky every Easter. They draw different pictures, wax and dye eggs. People use plants and leaves to make dye colours for pysanky. The most favourite natural dyes are onion peels and beetroot for reds

and pinks.

wax



#### 2. Choose the correct variant.

- 1. Painting eggs is an old / new tradition.
- 2. The Ukrainians can / cannot dye eggs.
- 3. People usually draw different pictures on *Easter eggs / Easter baskets*.
- 4. The Ukrainians like to dye eggs in onion flowers / peels.
- 3. Read the text of exercise 1 again and speak about an old Ukrainian tradition.
- 4. Ask and answer.
  - 1. Do you like Easter?
  - 2. Can you make Easter baskets?
  - 3. Did you dye or paint eggs last Easter?
  - 4. Did you play an Easter egg hunt with your friends or family?

# **Happy Hours** Writing

#### Complete the letter.

Happy
Z
UU

#### Dear Easter Bunny,

My name's	and I'm
years old. This y	ear I'm in
year and my favou	rite lesson
is	
Right now my favourite thin	ngs to do
are,,	·
I'm so happy that you hide e	eggs in my
backyard every year. I found	d them all
yesterday! I really liked those	
that you brought me. Thank	you!
Love,	

#### **Speaking**

#### Pick an egg and do the task.

- 1. Speak about your favourite book character.
- 2. Speak about your favourite cartoon character.
- 3. Say what you gave your mum on Mother's Day.
- 4. Tell your friend how you had fun on Easter Day.
- 5. Sing your favoutrite song.
- 6. Say what you usually do on different holidays.













#### Lesson 8

n 8

Let's Sing!

Happy Hours

Listen and sing.







You put your bunny ears in.
You put your bunny ears out.
You put your bunny ears in and
You shake them all about.
You do the Bunny Pokey and
You hop yourself around.
That's what it's all about!

You put your bunny nose in. You put your bunny nose out. You put your bunny nose in And you shake it all about. You do the Bunny Pokey and You hop yourself around. That's what it's all about!





### **Project**

- 1. Work in groups. Make an Easter pop-up card.
  - 1. Draw pictures.
  - 2. Colour.
  - 3. Cut out.
  - 4. Glue.
  - 2. Present your cards to other groups.



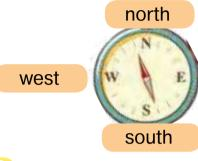








1. Listen and repeat.







by bus

by car

2. Listen and read.



east

Hooray! Are we **(2**) going by car? No, we are going Great! to take a bus.



I'm so glad. I'm going to tell Candy this wonderful news.



I think, the

Lubart's Castle.

- We're going to
- Where is it?
- It's in the \_\_\_\_\_ of our country.



What are we

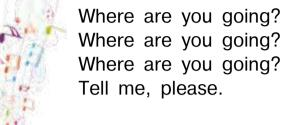
there?

going to see

#### Lesson 2 Travelling



#### 1. Listen and sing.





I'm going to the shop. I'm going to the park. I'm going to the cinema. When it's not very dark.











2. Grammar Focus.

I'm going to play. He's going to run. She's going to jump. It's going to be fun. We're going to study.

I'm not going to play. He isn't going to run. She isn't going to jump. It **isn't going to** be fun. We aren't going to study. You're going to read. You aren't going to read.

Be going to Are you going to play? Is he going to run? **Is** she **going to** jump? **Is** it **going to** be fun? Are we going to study? Are you going to read? They're going to win. They aren't going to win. Are they going to win?

3. Work in small groups. Ask and answer.

Why have you got an apple?

I'm going to eat it.

I'm going to give it to my teacher.

I'm going to cook it.









#### 1. Listen and repeat.







town



church

farmhouse




field



# 2. Listen, read and choose the correct picture.







- 1. I live in the city where the streets are long. People live in block of flats new and tall.
- 2. I live in the country with gardens and fields. People live in the farmhouses nice and small.
- 3. I live in the town with a tiny church. People live in the cottages, houses and flats.

# 

# 3. Look and say. Write.

Is he/she going to ...?

	live in a	travel	buy a new	walk in	see the
	new city	by bus	farmhouse	the field	church
Amala	✓	×	✓	✓	✓
Lucas	×	✓	×	×	×

Lesson 4 Travelling

1. Listen and find the places on the map.

The United Kingdom of Great Britain and Northern Ireland

1 — London, England

**2** — Cardiff, Wales

3 — Edinburgh, Scotland

4 — Belfast, Northern Ireland

- 2. Listen and read. Change the highlighted words. Use the words from exercise 1.
  - Let's go to the UK.
  - Where in the UK?
  - To Edinburgh, the capital of Scotland.
  - Ok
  - 3. Talk with a friend. Ask and answer.
    - I'm going to ...
    - What are you going to do there?
    - I'm going to \_\_\_\_\_.

take pictures

go to the park

go to the cinema

see friends

speak English







# Travelling

#### Lesson 5



- 1. Listen and read. Change the highlighted words and talk with a friend.
  - I'm hungry. Let's have something to eat.
  - OK. We're going to McDonald's.
  - Hurray! What are we going to take?
  - A Happy Meal.



Chocolate Café / hot chocolate, cakes Puzata Khata Café / potatoes, borsch, varenyky Mr Grill Café / hotdogs, burgers

#### 2. Arrange in the logical order. Act out.

<b>)</b> —

— Yes. Here you are	
<ul> <li>I'm fine, thank you. Can I have</li> </ul>	
a menu, please?	

1. — Good afternoon. How are you? .....



- 2. What would you like to have?...... — Are you ready to order?...... I want a hamburger and a glass of juice. — Yes, I am.
- 3. Ask your parents and grandparents what they like or dislike eating in the café. Then report.



Lesson 6	
Listening	
1. Listen and	repeat.



Travelling

1 red rose





thistle

5 sunflower



tree

2 shamrock



Hi. I'm \_\_\_\_\_



Hi. I'm \_\_\_\_\_

3. Listen again and tick (✓) the correct answer.

	Ukraine	<b>England</b>	Scotland	Wales
red rose				
shamrock				
snowball tree				
thistle				
sunflower				
daffodil				
field flowers				

4.	Work in	n pairs.	Ask and	answer.

—	What	is	the	symbol	of		?	,
---	------	----	-----	--------	----	--	---	---

99

# Reading

1. Read and complete the letter with am, is or are.

New mossage	X
To	
Subject	
Dear Anton,	
Thank you for your letter. I am Andy. I from Scotland The capital of Scotland Edinburgh. It a beautifucity. There an old castle in it.  I live in a small village with my granny. It in the mountains There a green garden with white, red, yellow and blue flowers next to my granny's house. There green field and a blue lake near the village, but I cannot swim in the lake because the water very cold.  I think Ukraine a beautiful country.  So, I going to visit you next summer.  Your pen friend,  Andy	ul s. e Is
Send Send	7
2. Listen and check.	
<ul> <li>3. Tick (✓) or cross (×).</li> <li>1. Andy wrote a letter to Anton.     Anton wrote a letter to Andy.</li> <li>2. Edinburgh is the capital of Scotland.     Oxford is the capital of Great Britain.</li> <li>3. His granny lives in the city.     His granny lives in the village.</li> <li>4. He's going to visit Ukraine.     He's going to visit Scotland.</li> </ul>	

# Writing

# Write your café review.

		M	Y CAFÉ REVIEW	
	Date		My Review	
	Name of the place			
	Who was with me			_
9	What we ate			
3	What we drank			_

# **Speaking**

#### Throw a dice and speak.

1. Name the countries of the UK.
2. Say what interesting things about the UK you learned.
3. Tell your classmates two things you are going to do on Sunday.
4. Talk about Ukraine and Kyiv.
5. Name your favourite kind of transport.
6. Say when you are going to travel and what things you are going to see.

# Travelling Let's Play

Find and circle the words in the word search. Label the pictures.



#### Lesson 10

#### Let's Sing!



# **11.** Listen and sing.

How can we get to London? How can we get to Rome? So many kinds of transport. So many ways to go.

We can drive a car — No matter how far. We can fly a plane, As fast as hurricane.

We can go by train Along a railway. We can take a bus — It's good for us.

Travelling

We can ride a bike

It's something all kids like





2. Name the kinds of transport you can travel by.



language;

people;

• dishes.

#### **Project**



#### 1. Work in groups. Make a country fact file.

- 1. Choose a country you are going to visit.
- 2. Search for interesting facts about the country:
  - location:
  - capital;
  - flag;
  - places to visit;
- 3. Make a poster.
- 2. Present your fact file to other groups.







#### Read. Choose the correct answer.

1. Kelly's aunt can cook well. She is a ... .





B



 $\mathbf{C}$ 



2. Amy has got a pet. Her pet is very slow. It's a ... .













3. Zoriana has got ... . She can write new words on them.





B







4. Mia has lunch in the school ... .





B



C



5. Tom lives on the thirty-fifth floor. He lives in the ... .





B



C



6. Andy is a winner. He's got a ... .





(B)







7. These animals live in the jungle. They are ... .





B



(C)



8. Emily has got a headache. She is going to the ... .









C



**Grammar** Revision


#### **Choose the correct variant.**

Verbs 'to be' / 'to have'	Present Simple / Present Continuous / Past Simple
1. Artem are from Ukraine. is have	Does Mia play basketball now?     Is playing     Did play
2. Sam have got a pet dog. had has	2. They are watching cartoons now.  watch  watches
3. There are five rooms in is have this cottage.	3. My sister listens to music now.  listened is listening
4. Have there a balcony in Is Are this flat?	4. Lucas ride a scooter rides is riding on Sundays.
5. Sally isn't at the zoo  hasn't  wasn't  last Saturday.	5. Where is mum? She cooks in the kitchen. cooked is cooking
6. We weren't five lessons  aren't  didn't have  yesterday.  Very lessons  yesterday.	6. Uncle Tom doesn't drive his car didn't drive isn't driving yesterday.
7. The Smiths are going to have were travel in summer.	7. Did Annie help her mum Is helping Does help yesterday?
8. Was they going to Are Had Amala's party today?	8. Does she visit her grandma  Did visiting Is visit every Saturday?

Revision

# Listening





- 2. Listen again and choose the correct word.
  - 1. Mole was tired of cleaning / running.
  - 2. Mole sat down to look at the rat / river.
  - 3. Rat helped Mole to get in his house / boat.
  - 4. Mole and Rat had a trip / walk.

# 3. Listen again and tick (√) the correct box.

Who said?	Mole	Rat
"This is great!"		
"I'm going on a trip down the river today."		
"Let's go!"		
"It's my world, and I like to live here."		

#### 4. Answer the questions.

- 1. What did Mole do in the house?
- 2. What was the weather like that day?
- 3. Where did Mole go at first?
- 4. Did Mole like running in the fields more than cleaning the house?
- 5. Where did Rat live?
- 6. What did Rat like to do most of all?

1. Read and choose the best title.



- a) In the Jungle
- b) Mowgli and His Friends
- c) Bagheera and the Jungle Animals



Bagheera the panther found a man-baby in the jungle. Bagheera carried the boy to his friends, the wolves. The wolves loved the baby and they named the boy Mowgli.

Mowgli quickly learned to run, jump, climb the trees and look for food. Bagheera the panther was always nearby. He was ready to protect little Mowgli. Baloo the bear and the elephants became his true friends.

There were many monkeys in the jungle. Once they took Mowgli to the ruins<sup>1</sup> of an old castle. They brought him to their leader. "Tell me the secret of Man's red fire!" King

Louie said. But Mowgli didn't know how to make fire. He could not tell the king the secret.

Luckily, Baloo and Bagheera came and saved Mowgli.

#### 2. Complete the sentences

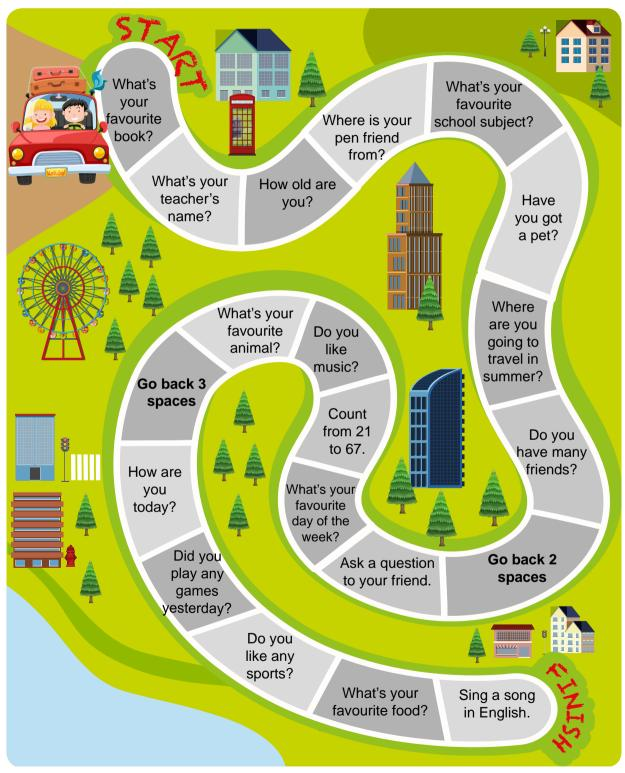
UU	inpicte the sentences.		
1.	Mowgli grew in the	family.	
2.	Mowgli could	and	very
	quickly.		
3.	The boy has many	•	
4.	wanted to	o know about the	fire.
5.	and	always pro	tected Mowgli
An	swer the questions.		
1.	Who found the baby bo	y in the jungle?	
2.	Where did Mowgli grow	?	

3. Why was Bagheera always near the boy?

4. Who saved Mowgli one day?

3.

#### Throw a dice. Move and answer the questions.



#### The Ants' Mushroom

after Anatolii Hryhoruk

Once there was Anti the Ant. He lived in the forest with his big family. All the ants were always busy. They worked all day and all night.


They made their house of sticks and grass.

One morning Anti went out to look for food. The day was cloudy and the grass was wet after the rain. Anti slipped<sup>1</sup>, fell<sup>2</sup> down and hurt his leg. Suddenly he saw a big mushroom near his feet.

<sup>&</sup>lt;sup>1</sup> slip — посковзнутися

<sup>&</sup>lt;sup>2</sup> fall — fell — впасти

"Oh, this mushroom can make a good dinner for my family, but it's very thick and heavy<sup>1</sup>. I cannot carry it to my house."





Just then he saw Peter the Beetle. "Can you help me carry the mushroom, Peter?"

"Of course. Let's try."


We are friends. Come along! All together, We are strong.


Anti the Ant and Peter the Beetle couldn't lift<sup>2</sup> the mushroom. "Call<sup>3</sup> your family, Anti", Peter said.

¹ heavy — важкий

<sup>&</sup>lt;sup>2</sup> lift — підняти

<sup>&</sup>lt;sup>3</sup> call — кликати





#### **Activites**

1. What's in the pictures? Name the words.









### 2. Choose the best answer.

- 1. What was the weather like that day?
  - A. Sunny
  - B. Rainy
  - C. Grey

- 2. Who helped Anti the Ant?
  - A. The ants
  - B. The beetles
  - C. The frogs
- 3. What did Anti the Ant see in the forest one day?
  - A. A tree
  - B. A mushroom
  - C. A flower



## 3. Complete the sentences.

- 1. Anti the Ant lived in the \_\_\_\_\_.
- 2. Every day Anti looked for \_\_\_\_\_.
- 3. Anti and Peter couldn't lift the \_\_\_\_\_.
- 4. The ants took the mushroom \_\_\_\_\_.
- 5. In the evening they cooked a tasty \_\_\_\_\_

## 4. Answer the questions.

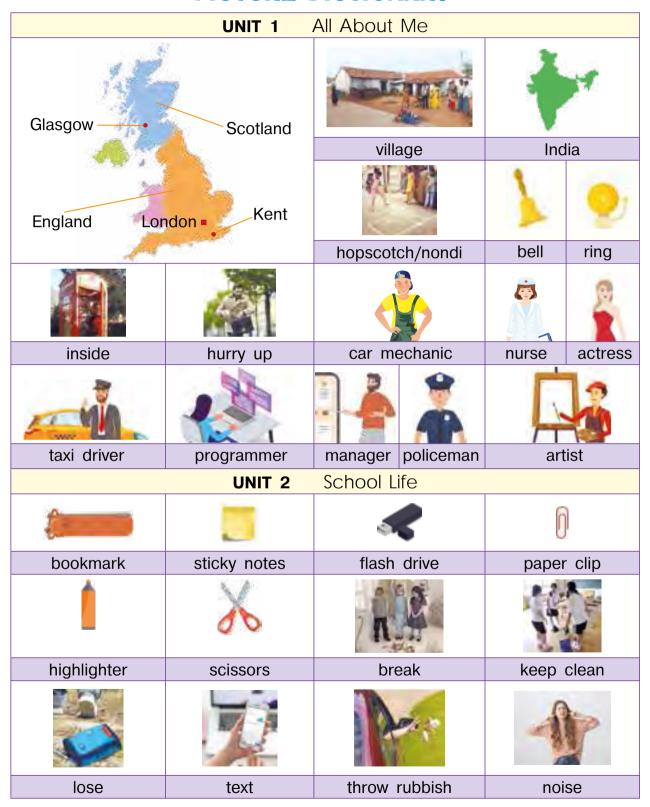
- 1. What did Anti the Ant do one day?
- 2. Why couldn't he carry the mushroom?
- 3. What happened to the mushroom?

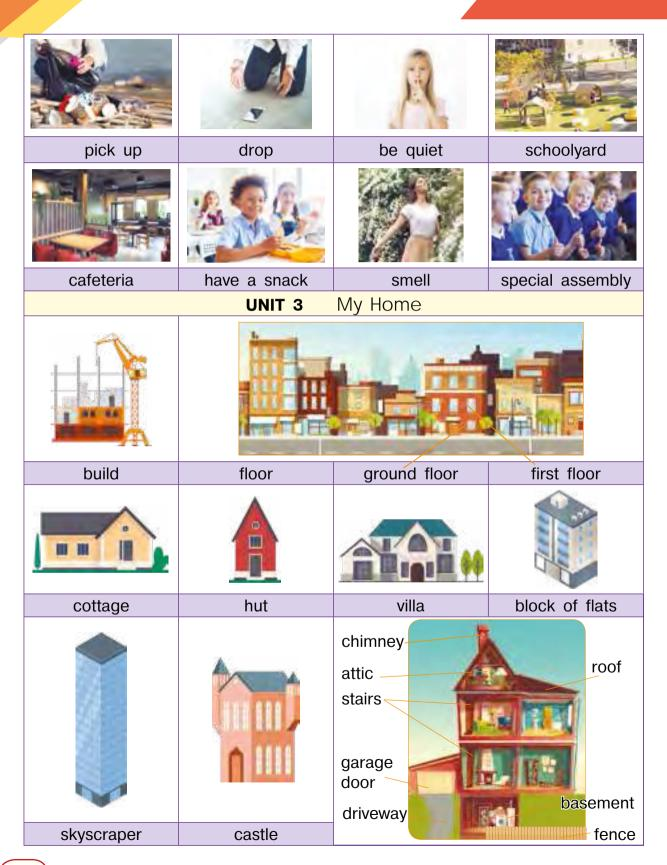
### 5. Discuss.

- 1. Have you got a big family?
- 2. How many friends have you got?
- 3. Do you often help each other?




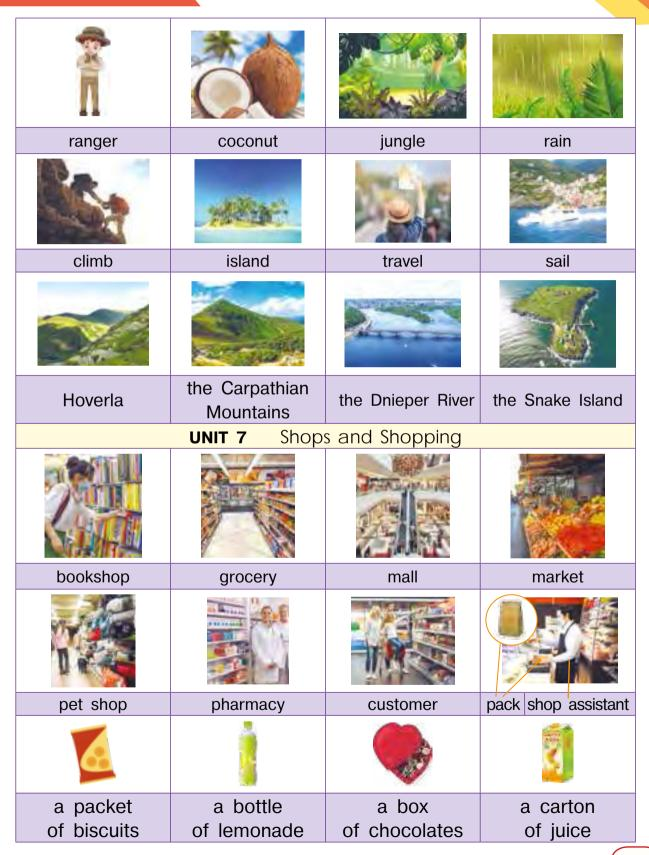
## **PICTURE DICTIONARY**















У підручнику використані такі інтернет-джерела:

#### Відомості про стан підручника

Nº	Прізвище та ім'я учня/учениці	Навчальний рік	Стан підручника	
			на початку	в кінці
			року	року
1				
2				
3				
4				
5				

#### Навчальне видання

#### БУДНА Тетяна Богданівна

## АНГЛІЙСЬКА MOBA ENGLISH

#### Підручник для 4 класу закладів загальної середньої освіти (з аудіосупроводом)

Рекомендовано Міністерством освіти і науки України

# Видано за рахунок державних коштів. Продаж заборонено

Підручник відповідає Державним санітарним нормам і правилам «Гігієнічні вимоги до друкованої продукції для дітей»

Головний редактор Богдан Будний Редакторка Ольга Безкаптурна Художники Вікторія Дунаєва, Любомир Бейгер Музика Володимира Островського Обкладинка Ростислава Крамара Художній редактор Ростислав Крамар Технічна редакторка Неля Домарецька Комп'ютерна верстка Нелі Домарецької

Підписано до друку 30.03.2021. Формат 84х108/16. Папір офсетний. Гарнітура Pragmatica. Друк офсетний. Умовн. друк. арк. 12,60. Умовн. фарбо-відб. 50,40. Обл.-вид. ар. 15,86. Тираж 24 596 пр. Зам. 038/04.

Видавництво «Навчальна книга – Богдан» Свідоцтво про внесення суб'єкта видавничої справи до Державного реєстру видавців, виготівників і розповсюджувачів видавничої продукції ДК №4221 від 07.12.2011 р.

Навчальна книга – Богдан, просп. С. Бандери, 34а, м. Тернопіль, 46002 тел./факс (0352) 52-06-07; 52-05-48 office@bohdan-books.com www.bohdan-books.com

Надруковано на ПП «Юнісофт», вул. Морозова, 136, м. Харків, 61036 Свідоцтво серія ДК №3461 від 14.04.2009 р.